JIDT: An information-theoretic toolkit for studying the dynamics of complex systems

Joseph T. Lizier^{1, 2, *}

¹ Max Planck Institute for Mathematics in the Sciences, Inselstraße 22, 04103 Leipzig, Germany
² CSIRO Digital Productivity Flagship, Marsfield, NSW 2122, Australia
(Dated: November 14, 2014)

Complex systems are increasingly being viewed as distributed information processing systems, particularly in the domains of computational neuroscience, bioinformatics and Artificial Life. This trend has resulted in a strong uptake in the use of (Shannon) information-theoretic measures to analyse the dynamics of complex systems in these fields. We introduce the Java Information Dynamics Toolkit (JIDT): a Google code project which provides a standalone, (GNU GPL v3 licensed) open-source code implementation for empirical estimation of information-theoretic measures from time-series data. While the toolkit provides classic information-theoretic measures (e.g. entropy, mutual information, conditional mutual information), it ultimately focuses on implementing higherlevel measures for information dynamics. That is, JIDT focusses on quantifying information storage, transfer and modification, and the dynamics of these operations in space and time. For this purpose, it includes implementations of the transfer entropy and active information storage, their multivariate extensions and local or pointwise variants. JIDT provides implementations for both discrete and continuous-valued data for each measure, including various types of estimator for continuous data (e.g. Gaussian, box-kernel and Kraskov-Stögbauer-Grassberger) which can be swapped at run-time due to Java's object-oriented polymorphism. Furthermore, while written in Java, the toolkit can be used directly in MATLAB, GNU Octave, Python and other environments. We present the principles behind the code design, and provide several examples to guide users.

PACS numbers: 89.70.Cf, 05.65.+b, 89.75.Fb, 87.19.lo

Keywords: information transfer, information storage, intrinsic computation, complex networks, information theory, transfer entropy, Java, MATLAB, Octave, Python

^{*} joseph.lizier@gmail.com; This manuscript is a modified pre-print of: Joseph T. Lizier, "JIDT: An information-theoretic toolkit for studying the dynamics of complex systems", Frontiers in Robotics and AI 1:11, 2014; doi:10.3389/frobt.2014.00011

I. INTRODUCTION

Information theory was originally introduced by Shannon [1] to quantify fundamental limits on signal processing operations and reliable communication of data [2, 3]. More recently, it is increasingly being utilised for the design and analysis of complex self-organized systems [4]. Complex systems science [5] is the study of large collections of entities (of some type), where the global system behaviour is a non-trivial result of the local interactions of the individuals; e.g. emergent consciousness from neurons, emergent cell behaviour from gene regulatory networks and flocks determining their collective heading. The application of information theory to complex systems can be traced to the increasingly-popular perspective that commonalities between complex systems may be found "in the way they handle information" [6]. Certainly, there have been many interesting insights gained from the application of traditional information-theoretic measures such as entropy and mutual information to study complex systems, for example: proposals of candidate complexity measures [7, 8], characterising order-chaos phase transitions [9–12], and measures of network structure [13, 14].

More specifically though, researchers are increasingly viewing the global behaviour of complex systems as emerging from the distributed information processing, or distributed computation, between the individual elements of the system [15–19], e.g. collective information processing by neurons [20]. Computation in complex systems is examined in terms of: how information is transferred in the interaction between elements, how it is stored by elements, and how these information sources are non-trivially combined. We refer to the study of these operations of information storage, transfer and modification, and in particular how they unfold in space and time, as information dynamics [15, 21].

Information theory is the natural domain to quantify these operations of information processing, and we have seen a number of measures recently introduced for this purpose, including the well-known transfer entropy [22], as well as active information storage [23] and predictive information [24, 25]. Natural affinity aside, information theory offers several distinct advantages as a measure of information processing in dynamics, including: its model-free nature (requiring only access to probability distributions of the dynamics), ability to handle stochastic dynamics and capture non-linear relationships, its abstract nature, generality, and mathematical soundness.

In particular, this type of information-theoretic analysis has gained a strong following in computational neuroscience, where the transfer entropy has been widely applied [27–39], (for example for effective network inference), and measures of information storage are gaining traction [40–42]. Similarly, such information-theoretic analysis is popular in studies of canonical complex systems [19, 23, 43–46], dynamics of complex networks [47–52], social media [53–55], and in Artificial Life and Modular Robotics both for analysis [56–65] and design [66–71] of embodied cognitive systems (in particular see the "Guided Self-Organization" series of workshops, e.g. [72]).

This paper introduces **JIDT** – the **Java Information Dynamics Toolkit** – which provides a standalone implementation of information-theoretic measures of dynamics of complex systems. JIDT is open-source, licensed under GNU General Public License v3, and available for download via Google code at http://code.google.com/p/information-dynamics-toolkit/. JIDT is designed to facilitate *general purpose* empirical estimation of information-theoretic measures from time-series data, by providing easy to use, portable implementations of measures of information transfer, storage, shared information and entropy.

We begin by describing the various information-theoretic measures which are implemented in JIDT in Section II A and Appendix A, including the basic entropy and (conditional) mutual information [2, 3], as well as the active information storage [23], the transfer entropy [22] and its conditional/multivariate forms [45, 46]. We also describe how one can compute *local* or *pointwise* values of these information-theoretic measures at specific observations of time-series processes, so as to construct their *dynamics* in time. We continue to then describe the various estimator types which are implemented for each of these measures in Section II B and Appendix B (i.e. for discrete or binned data, and Gaussian, box-kernel and Kraskov-Stögbauer-Grassberger estimators). Readers familiar with these measures and their estimation may wish to skip these sections. We also summarise the capabilities of similar information-theoretic toolkits in Section II C (focussing on those implementing the transfer entropy).

We then turn our attention to providing a detailed introduction of JIDT in Section III, focusing on the current version 1.0 distribution. We begin by highlighting the unique features of JIDT in comparison to related toolkits, in particular in: providing local information-theoretic measurements of dynamics; implementing conditional and other multivariate transfer entropy measures; and including implementations of other related measures including the active information storage. We describe the (almost zero) installation process for JIDT in Section III A: JIDT is standalone software, requiring no prior installation of other software (except a Java Virtual Machine), and no explicit compiling or building. We describe the contents of the JIDT distribution in Section III B, and then in Section III C outline which estimators are implemented for each information-theoretic measure. We then describe the principles behind the design

¹ Further commentary on links between information-theoretic analysis and traditional dynamical systems approaches are discussed by Beer and Williams [26].

of the toolkit in Section III D, including our object-oriented approach in defining interfaces for each measure, then providing multiple implementations (one for each estimator type). Section III E-Section III G then describe how the code has been tested, how the user can (re-)build it, and what extra documentation is available (principally the project wiki and Javadocs).

Finally and most importantly, Section IV outlines several demonstrative examples supplied with the toolkit, which are intended to guide the user through how to use JIDT in their code. We begin with simple Java examples in Section IV A, which includes a description of the general pattern of usage in instantiating a measure and making calculations, and walks the user through differences in calculators for discrete and continuous data, and multivariate calculations. We also describe how to take advantage of the polymorphism in JIDT's object-oriented design to facilitate run-time swapping of the estimator type for a given measure. Other demonstration sets from the distribution are presented also, including: basic examples using the toolkit in MATLAB, GNU Octave and Python (Section IV B and Section IV C); reproduction of the original transfer entropy examples from Schreiber [22] (Section IV D); and local information profiles for cellular automata (Section IV E).

II. INFORMATION-THEORETIC MEASURES AND ESTIMATORS

We begin by providing brief overviews of information-theoretic measures (Section II A) and estimator types (Section II B) implemented in JIDT. These sections serve as summaries of Appendix A and Appendix B. We also discuss related toolkits implementing some of these measures in Section II C.

A. Information-theoretic measures

This section provides a brief overview of the information-theoretic measures [2, 3] which are implemented in JIDT. All features discussed are available in JIDT unless otherwise noted. A more complete description for each measure is provided in Appendix A.

We consider measurements x of a random variable X, with a probability distribution function (PDF) p(x) defined over the alphabet α_x of possible outcomes for x (where $\alpha_x = \{0, \ldots, M_X - 1\}$ without loss of generality for some M_X discrete symbols).

The fundamental quantity of information theory for example is the **Shannon entropy**, which represents the expected or average uncertainty associated with any measurement x of X:

$$H(X) = -\sum_{x \in \alpha_x} p(x) \log_2 p(x). \tag{1}$$

Unless otherwise stated, logarithms are taken by convention in base 2, giving units in bits. H(X) for a measurement x of X can also be interpreted as the minimal expected or average number of bits required to encode or describe its value without losing information [2, 3]. X may be a joint or vector variable, e.g. $\mathbf{X} = \{Y, Z\}$, generalising Eq. (1) to the **joint entropy** $H(\mathbf{X})$ or H(Y, Z) for an arbitrary number of joint variables (see Table I and Eq. (A2) in Appendix A 1). While the above definition of Shannon entropy applies to discrete variables, it may be extended to variables in the *continuous* domain as the **differential entropy** – see Appendix A 4 for details.

All of the subsequent Shannon information-theoretic quantities we consider may be written as sums and differences of the aforementioned marginal and joint entropies, and all may be extended to multivariate (**X**, **Y** etc) and/or continuous variables. The basic information-theoretic quantities: **entropy**, **joint entropy**, **conditional entropy**, **mutual information** (MI), **conditional mutual information** [2, 3], and **multi-information** [7]; are discussed in detail in Appendix A 1, and summarised here in Table I. All of these measures are non-negative.

Also, we may write down **pointwise** or **local information-theoretic measures**, which characterise the information attributed with *specific* measurements x, y and z of variables X, Y and Z [73], rather than the traditional expected or average information measures associated with these variables introduced above. Full details are provided in Appendix A 3, and the local form for all of our basic measures is shown here in Table I. For example, the **Shannon information content** or **local entropy** of an outcome x of measurement of the variable X is [3, 74]:

$$h(x) = -\log_2 p(x). \tag{2}$$

By convention we use lower-case symbols to denote local information-theoretic measures. The Shannon information content of a given symbol x is the code-length for that symbol in an optimal encoding scheme for the measurements X, i.e. one that produces the minimal expected code length. We can form all local information-theoretic measures as sums and differences of local entropies (see Table I and Appendix A 3), and each ordinary measure is the average

TABLE I. Basic information-theoretic quantities (first six rows) and measures of information dynamics (last five rows) imple-
mented in JIDT. Equations are supplied for both their average or expected form, and their local form. References are given to
the presentation of these equations in Appendix A 1 and Appendix A 2.

Measure	Average/Expected form		Local form		
Entropy	$H(X) = -\sum_{x \in \alpha_x} p(x) \log_2 p(x)$	Eq. (A1)	$h(x) = -\log_2 p(x)$	Eq. (A32)	
Joint entropy	$H(X,Y) = -\sum_{x \in \alpha_x, y \in \alpha_y} p(x,y) \log_2 p(x,y)$	Eq. (A2)	$h(x,y) = -\log_2 p(x,y)$	Eq. (A38)	
Conditional entropy	$H(Y \mid X) = H(X,Y) - H(X)$	Eq. (A3)	$h(x \mid y) = h(x, y) - h(x)$	Eq. (A37)	
Mutual information	I(X;Y) = H(X) + H(Y) - H(X,Y)	Eq. (A6)	i(x;y) = h(x) + h(y) - h(x,y)	Eq. (A41)	
Multi-information	$I(X_1; X_2;; X_G) = \left(\sum_{g=1}^G H(X_g)\right) -H(X_1, X_2,, X_G)$	Eq. (A7)	$i(x_1; x_2; \dots; x_G) = \left(\sum_{g=1}^G h(x_g)\right) - h(x_1, x_2, \dots, x_G)$	Eq. (A47)	
Conditional MI	$I(X;Y\mid Z) = H(X\mid Z) + H(Y\mid Z)$	Eq. (A11)	$i(x; y \mid z) = h(x \mid z) + h(y \mid z)$	Eq. (A44)	
	$-H(X,Y\mid Z)$		$-h(x,y\mid z)$		
Entropy rate	$H_{\mu X}(k) = H(X_{n+1} \mid \mathbf{X}_n^{(k)})$	Eq. (A18)	$h_{\mu X}(n+1,k) = h(x_{n+1} \mid \mathbf{x}_n^{(k)})$	Eq. (A48)	
Active information storage	$A_X(k) = I(\mathbf{X}_n^{(k)}; X_{n+1})$	Eq. (A23)	$a_X(n+1,k) = i(\mathbf{x}_n^{(k)}; x_{n+1})$	Eq. (A52)	
Predictive information	$E_X(k) = I(\mathbf{X}_n^{(k)}; \mathbf{X}_{n+1}^{(k^+)})$	Eq. (A21)	$e_X(n+1,k) = i(\mathbf{x}_n^{(k)}; \mathbf{x}_{n+1}^{(k^+)})$	Eq. (A50)	
Transfer entropy	$T_{Y\to X}(k,l,u) = I(\mathbf{Y}_{n+1-u}^{(l)}; X_{n+1} \mid \mathbf{X}_n^{(k)})$	Eq. (A27)	$ t_{Y\to X}(n+1,k,l,u) = i(\mathbf{y}_{n+1-u}^{(l)}; x_{n+1} \mid \mathbf{x}_n^{(k)}) $	Eq. (A54)	
Conditional TE	$T_{Y \to X Z}(k,l) = I(\mathbf{Y}_n^{(l)}; X_{n+1} \mid \mathbf{X}_n^{(k)}, Z_n)$	Eq. (A29)	$t_{Y \to X Z}(n+1,k,l) = i(\mathbf{y}_n^{(l)}; x_{n+1} \mid \mathbf{x}_n^{(k)}, z_n)$	Eq. (A56)	

or expectation value of their corresponding local measure, e.g. $H(X) = \langle h(x) \rangle$. Crucially, the **local MI** and **local conditional MI** [75, ch. 2] may be negative, unlike their averaged forms. This occurs for MI where the measurement of one variable is *misinformative* about the other variable (see further discussion in Appendix A 3).

Applied to **time-series data**, these local variants return a time-series for the given information-theoretic measure, which with mutual information for example characterises how the shared information between the variables fluctuates as a function of time. As such, they directly reveal the dynamics of information, and are gaining popularity in complex systems analysis [23, 40, 45, 46, 73, 76–79].

Continuing with time-series, we then turn our attention to measures specifically used to quantify the dynamics of information processing in multivariate time-series, under a framework for *information dynamics* which was recently introduced by Lizier *et al.* [21, 23, 45, 46, 79] and Lizier [15, 73]. The measures of information dynamics implemented in JIDT – which are the real focus of the toolkit – are discussed in detail in Appendix A 2, and summarised here in Table I.

These measures consider time-series processes X of the random variables $\{\ldots X_{n-1}, X_n, X_{n+1} \ldots\}$ with process realisations $\{\ldots x_{n-1}, x_n, x_{n+1} \ldots\}$ for countable time indices n. We use $\mathbf{X}_n^{(k)} = \{X_{n-k+1}, \ldots, X_{n-1}, X_n\}$ to denote the k consecutive variables of X up to and including time step n, which has realizations $\mathbf{x}_n^{(k)} = \{x_{n-k+1}, \ldots, x_{n-1}, x_n\}^2$. The $\mathbf{x}_n^{(k)}$ are Takens' embedding vectors [80] with embedding dimension k, which capture the underlying state of the process X for Markov processes of order k.

Specifically, our framework examines how the information in variable X_{n+1} is related to previous variables or states (e.g. X_n or $\mathbf{X}_n^{(k)}$) of the process or other related processes, addressing the fundamental question: "where does the information in a random variable X_{n+1} in a time series come from?". As indicated in Fig. 1 and shown for the respective measures in Table I, this question is addressed in terms of:

- 1. information from the past of process X i.e. the information storage, measured by the **active information** storage [23] and **predictive information** or excess entropy [24, 25, 81];
- 2. information contributed from other source processes Y i.e. the information transfer, measured by the **transfer** entropy (TE) [22] and conditional transfer entropy [45, 46];
- 3. and how these sources combine i.e. information modification (see **separable information** [46] in Appendix A 2).

² We use the corresponding notation $\mathbf{X}_{n+1}^{(k^+)}$ for the next k values from n+1 onwards, $\{X_{n+1}, X_{n+2}, \dots, X_{n+k}\}$, with realizations $\mathbf{x}_{n+1}^{(k^+)} = \{x_{n+1}, x_{n+2}, \dots, x_{n+k}\}$

We can use an embedding delay τ to give $\mathbf{x}_n^{(k)} = \{x_{n-(k-1)\tau}, \dots, x_{n-\tau}, x_n\}$, where this helps to better empirically capture the state from a finite sample size. Non-uniform embeddings (i.e. with irregular delays) may also be useful [32] (not implemented in JIDT at this stage).

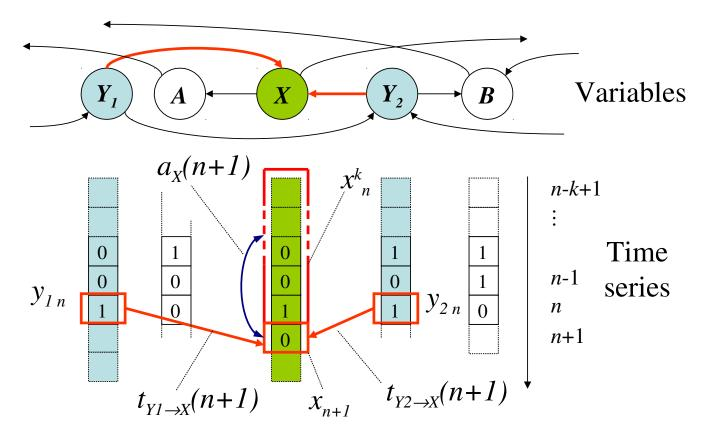


FIG. 1. Measures of information dynamics with respect to a destination variable X. We address the information content in a measurement x_{n+1} of X at time n+1 with respect to the active information storage $a_X(n+1,k)$, and local transfer entropies $t_{Y_1 \to X}(n+1,k)$ and $t_{Y_2 \to X}(n+1,k)$ from variables Y_1 and Y_2 .

The goal of the framework is to decompose the information in the next observation X_{n+1} of process X in terms of these information sources.

The transfer entropy, arguably the most important measure in the toolkit, has become a very popular tool in complex systems in general, e.g. [45, 51, 57, 62, 71, 82, 83], and in computational neuroscience in particular, e.g. [31, 33, 34, 37, 84]. For multivariate Gaussians, the TE is equivalent (up to a factor of 2) to the **Granger causality** [85]. Extension of the TE to arbitrary source-destination lags is described by Wibral *et al.* [86] and incorporated in Table I (this is not shown for conditional TE here for simplicity, but is handled in JIDT). Further, one can consider multivariate sources \mathbf{Y} , in which case we refer to the measure $T_{\mathbf{Y}\to X}(k,l)$ as a **collective transfer entropy** [46]. See further description of this measure at Appendix A 2, including regarding how to set the history length k.

Table I also shows the local variants of each of the above measures of information dynamics (presented in full in Appendix A 3). The use of these local variants is particularly important here because they provide a direct, model-free mechanism to analyse the dynamics of how information processing unfolds in time in complex systems. Fig. 1 indicates for example a local active information storage measurement for time-series process X, and a local transfer entropy measurement from process Y to X.

Finally, in Appendix A 5 we describe how one can evaluate whether an MI, conditional MI or TE is statistically different from zero, and therefore represents sufficient evidence for a (directed) relationship between the variables. This is done (following [29, 33, 34, 83, 84, 87, 88]) via permutation testing to construct appropriate surrogate populations of time-series and measurements under the null hypothesis of no directed relationship between the given variables.

B. Estimation techniques

While the mathematical formulation of the quantities in Section II A are relatively straightforward, empirically estimating them in practice from a finite number N of samples of time-series data can be a complex process, and is dependent on the type of data you have and its properties. Estimators are typically subject to bias and variance due

to finite sample size. Here we briefly introduce the various types of estimators which are included in JIDT, referring the reader to Appendix B (and also Vicente and Wibral [89] for the transfer entropy in particular) for more detailed discussion.

For **discrete** variables X, Y, Z etc., the definitions in Section II A may be used directly by counting the matching configurations in the available data to obtain the relevant plug-in probability estimates (e.g. $\hat{p}(x \mid y)$ and $\hat{p}(x)$ for MI). These estimators are simple and fast, being implemented in O(N) time. Several bias correction techniques are available, e.g. [90, 91], though not yet implemented in JIDT.

For **continuous** variables X, Y, Z, one could simply discretise or bin the data and apply the discrete estimators above. While this is simple and fast (O(N)) as above, it is likely to sacrifice accuracy. Alternatively, we can use an estimator that harnesses the continuous nature of the variables, dealing with the differential entropy and probability density functions. The latter is more complicated but yields a more accurate result. We discuss several such estimators in Appendix B 2, and summarise them in the following:⁴

- A multivariate Gaussian model may be used (Appendix B 2 a) for the relevant variables, assuming linear interactions between them. This approach uses the known form of entropy for Gaussian multivariates (Eq. (B1), in nats) [2] and sums and differences of these entropies to compute other measures (e.g. transfer entropy as per [92]). These estimators are fast (O (Nd^2) , for dimensionality d of the given joint variable) and parameter-free, but subject to the linear-model assumption.
- Kernel estimation of the relevant PDFs via a kernel function are discussed in Appendix B 2 b (and see e.g. Schreiber [22], Kaiser and Schreiber [92] and Kantz and Schreiber [93]). Such kernel functions measure similarity between pairs of samples using a specific resolution or kernel width r; e.g. the box-kernel (implemented in JIDT) results in counting the proportion of the N sample values which fall within r of the given sample. They are then used as plug-in estimates for the entropy, and again sums and differences of these for the other measures. Kernel estimation can measure non-linear relationships and is model-free (unlike Gaussian estimators), though is sensitive to the parameter choice for r [22, 92] and is biased. It is less time-efficient than the simple methods, although box-assisted methods can achieve O (N) time-complexity [93]. See Appendix B 2 b for further comments, e.g. regarding selection of r.
- The Kraskov, Stögbauer, and Grassberger [94] (KSG) technique (see details in Appendix B2c) improved on (box-) kernel estimation for MI (and multi-information) via the use of Kozachenko-Leonenko estimators [95] of log-probabilities via nearest-neighbour counting; bias correction; and a fixed number K of nearest neighbours in the full X-Y joint space. The latter effectively means using a dynamically altered (box-) kernel width rto adjust to the density of samples in the vicinity of any given observation; this smooths out errors in the PDF estimation, especially when handling a small number of observations. These authors proposed two slightly different algorithms for their estimator – both are implemented in JIDT. The KSG technique has been directly extended to conditional MI by Frenzel and Pompe [96] and transfer entropy (originally by Gomez-Herrero et al. [97] and later for algorithm 2 by Wibral et al. [29]). KSG estimation builds on the non-linear and model-free capabilities of kernel estimation with bias correction, better data efficiency and accuracy, and being effectively parameter-free (being relatively stable to choice of K). As such, it is widely-used as best of breed solution for MI, conditional MI and TE for continuous data; see e.g. Wibral et al. [29] and Vicente and Wibral [89]. It can be computationally expensive with naive algorithms requiring $O(KN^2)$ time though fast nearest neighbour search techniques can reduce this to $O(KN \log N)$. For release v1.0 JIDT only implements a naive algorithm, though fast nearest neighbour search is implemented and available via the project SVN repository (see Section III A) and as such will be included in future releases.
- **Permutation entropy** approaches [98] estimate the relevant PDFs based on the relative ordinal structure of the joint vectors (see Appendix B 2 d). Permutation entropy has for example been adapted to estimate TE as the *symbolic transfer entropy* [99]. Permutation approaches are computationally fast, but are model-based however (assuming all relevant information is in the ordinal relationships). This is not necessarily the case, and can lead to misleading results, as demonstrated by Wibral *et al.* [86].

C. Related open-source information-theoretic toolkits

We next consider other existing open-source information-theoretic toolkits for computing the aforementioned measures empirically from time-series data. In particular we consider those which provide implementations of the transfer

⁴ Except where otherwise noted, JIDT implements the most efficient described algorithm for each estimator.

entropy. For each toolkit, we describe its purpose, the type of data it handles, and which measures and estimators are implemented.

TRENTOOL (http://www.trentool.de, GPL v3 license) by Lindner et al. [84] is a MATLAB toolbox which is arguably the most mature open-source toolkit for computing TE. It is not intended for general-purpose use, but designed from the ground up for transfer entropy analysis of (continuous) neural data, using the data format of the FieldTrip toolbox [100] for EEG, MEG and LFP recordings. In particular, it is designed for performing effective connectivity analysis between the input variables (see Vicente et al. [34] and Wibral et al. [101]), including statistical significance testing of TE results (as outlined in Appendix A 5) and processing steps to deal with volume conduction and identify cascade or common-driver effects in the inferred network. Conditional/multivariate TE is not yet available, but planned. TRENTOOL automates selection of parameters for embedding input time-series data and for source-target delays, and implements KSG estimation (see Appendix B 2 c), harnessing fast nearest neighbour search, parallel computation and GPU-based algorithms [102].

The MuTE toolbox by Montalto et al. [103, 104] (available via figshare, CC-BY license [105]) provides MATLAB code for TE estimation. In particular, MuTE is capable of computing conditional TE, includes a number of estimator types (discrete or binned, Gaussian, and KSG including fast nearest neighbour search), and adds non-uniform embedding (see Faes et al. [32]). It also adds code to assist with embedding parameter selection, and incorporates statistical significance testing.

The Transfer entropy toolbox (TET, http://code.google.com/p/transfer-entropy-toolbox/, BSD license) by Ito et al. [37] provides C-code callable from MATLAB for TE analysis of spiking data. TET is limited to binary (discrete) data only. Users can specify embedding dimension and source-target delay parameters.

MILCA (Mutual Information Least-dependent Component Analysis http://www.ucl.ac.uk/ion/departments/sobell/Research/RLemon/MILCA, GPL v3 license) provides C-code (callable from MATLAB) for mutual information calculations on continuous data [94, 106, 107]. MILCA's purpose is to use the MI calculations as part of Independent Component Analysis (ICA), but they can be accessed in a general-purpose fashion. MILCA implements KSG estimators with fast nearest neighbour search; indeed, MILCA was co-written by the authors of this technique. It also handles multidimensional variables.

TIM (http://www.cs.tut.fi/%7etimhome/tim/tim.htm, GNU Lesser GPL license) by Rutanen [108] provides C++ code (callable from MATLAB) for general-purpose calculation of a wide range of information-theoretic measures on continuous-valued time-series, including for multidimensional variables. The measures implemented include entropy (Shannon, Renyi and Tsallis variants), Kullback-Leibler divergence, MI, conditional MI, TE and conditional TE. TIM includes various estimators for these, including Kozachenko-Leonenko (see Appendix B 2 c), Nilsson-Kleijn [109] and Stowell-Plumbley [110] estimators for (differential) entropy, and KSG estimation for MI and conditional MI (using fast nearest neighbour search).

The MVGC (multivariate Granger causality toolbox, http://www.sussex.ac.uk/sackler/mvgc/, GPL v3 license) by Barnett and Seth [111] provides a MATLAB implementation for general-purpose calculation of the Granger causality (i.e. TE with a linear-Gaussian model, see Appendix A2) on continuous data. MVGC also requires the MATLAB Statistics, Signal Processing and Control System Toolboxes.

There is a clear gap for a general-purpose information-theoretic toolkit, which can run in multiple code environments, implementing all of the measures in Appendix A 1 and Appendix A 2, with various types of estimators, and with implementation of local values, measures of statistical significance etc. In the next section we introduce JIDT, and outline how it addresses this gap. Users should make a judicious choice of which toolkit suits their requirements, taking into account data types, estimators and application domain. For example, TRENTOOL is built from the ground up for effective network inference in neural imaging data, and is certainly the best tool for that application in comparison to a general-purpose toolkit.

III. JIDT INSTALLATION, CONTENTS AND DESIGN

JIDT (Java Information Dynamics Toolkit, http://code.google.com/p/information-dynamics-toolkit/, GPL v3 license) is unique as a general-purpose information-theoretic toolkit which provides all of the following features in one package:

- Implementation of a large array of measures, including all conditional/multivariate forms of the transfer entropy, complementary measures such as active information storage, and allows full specification of relevant embedding parameters;
- Implementation a wide variety of estimator types and applicability to both discrete and continuous data;
- Implementation of local measurement for all estimators;

Name	URL
Project home	http://code.google.com/p/information-dynamics-toolkit/
Installation	http://code.google.com/p/information-dynamics-toolkit/wiki/Installation
Downloads	http://code.google.com/p/information-dynamics-toolkit/wiki/Downloads
MATLAB/Octave use	http://code.google.com/p/information-dynamics-toolkit/wiki/UseInOctaveMatlab
Octave-Java array conversion	http://code.google.com/p/information-dynamics-toolkit/wiki/OctaveJavaArrayConversion
Python use	http://code.google.com/p/information-dynamics-toolkit/wiki/UseInPython
JUnit test cases	http://code.google.com/p/information-dynamics-toolkit/wiki/JUnitTestCases
Documentation	http://code.google.com/p/information-dynamics-toolkit/wiki/Documentation
Demos	http://code.google.com/p/information-dynamics-toolkit/wiki/Demos
Simple Java Examples	http://code.google.com/p/information-dynamics-toolkit/wiki/SimpleJavaExamples
Octave/MATLAB Examples	http://code.google.com/p/information-dynamics-toolkit/wiki/OctaveMatlabExamples
Python Examples	http://code.google.com/p/information-dynamics-toolkit/wiki/PythonExamples
Cellular Automata demos	http://code.google.com/p/information-dynamics-toolkit/wiki/CellularAutomataDemos

TABLE II. Relevant web/wiki pages on JIDT website.

• Inclusion of statistical significance calculations for MI, TE, etc. and their conditional variants;

http://groups.google.com/group/jidt-discuss

• No dependencies on other installations (except Java).

Schreiber TE Demos jidt-discuss group

SVN URL

Furthermore, JIDT is written in Java⁵, taking advantage of the following features:

• The code becomes platform agnostic, requiring only an installation of the Java Virtual Machine (JVM) to run;

http://information-dynamics-toolkit.googlecode.com/svn/trunk/

http://code.google.com/p/information-dynamics-toolkit/wiki/SchreiberTeDemos

- The code is object-oriented, with common code shared and an intuitive hierarchical design using interfaces; this provides flexibility and allows different estimators of same measure can be swapped dynamically using polymorphism;
- The code can be called directly from MATLAB, GNU Octave, Python, etc., but runs faster than native code in those languages (still slower but comparable to C/C++, see "Computer Language Benchmarks Game" [112]); and
- Automatic generation of Javadoc documents for each class.

In the following, we describe the (minimal) installation process in Section III A, and contents of the version 1.0 JIDT distribution in Section III B. We then describe which estimators are implemented for each measure in Section III C, and architecture of the source code in Section III D. We also outline how the code has been tested in Section III E, how to build it (if required) in Section III F and point to other sources of documentation in Section III G.

A. Installation and dependencies

There is **little to no installation** of JIDT required beyond downloading the software. The software can be run on any platform which supports a standard edition Java Runtime Environment (i.e. Windows, Mac, Linux, Solaris). Material pertaining to installation is described in full at the "Installation" wiki page for the project (see Table II for all relevant project URLs); summarised as follows:

- 1. Download a code release package from the "Downloads" wiki page. Full distribution is recommended (described in Section IIIB) so as to obtain e.g. access to the examples described in Section IV, though a "Jar only" distribution provides just the JIDT library infodynamics.jar in Java archive file format.
- 2. Unzip the full .zip distribution to the location of your choice, and/or move the infodynamics.jar file to a relevant location. Ensure that infodynamics.jar is on the Java classpath when your code attempts to access it (see Section IV).

 $^{^{5}}$ The JIDT v1.0 distribution is compiled by Java Standard Edition 6; it is also verified as compatible with Edition 7.

3. To update to a new version, simply copy the new distribution over the top of the previous one.

As an alternative, advanced users can take an SVN checkout of the source tree from the SVN URL (see Table II) and build the infodynamics.jar file using ant scripts (see Section IIIF).

In general, there are no dependencies that a user would need to download in order to run the code. Some exceptions are as follows:

- 1. Java must be installed on your system in order to run JIDT; most systems will have Java already installed. To simply run JIDT, you will only need a Java Runtime Environment (JRE, also known as Java Virtual Machine or JVM), whereas to modify and/or build to software, or write your own Java code to access it, you will need the full Java Development Kit (JDK), standard edition (SE). Download it from http://java.com/. For using JIDT via MATLAB, a JVM is included in MATLAB already.
- 2. If you wish to build the project using the build.xml script this requires ant (see Section IIIF).
- 3. If you wish to run the unit test cases (see Section III E) this requires the JUnit framework: http://www.junit.org/ for how to run JUnit with our ant script see "JUnit test cases" wiki page.
- 4. Additional preparation may be required to use JIDT in GNU Octave or Python. Octave users must install the octave-java package from the Octave-forge project see description of these steps at "MATLAB/Octave use" wiki page. Python users must install a relevant Python-Java extension see description at "Python use" wiki page. Both cases will depend on a JVM on the system (as per point 1 above), though the aforementioned extensions may install this for you.

Note that JIDT does adapt code from a number of sources in accordance with their open-source license terms, including: Apache Commons Math v3.3 (http://commons.apache.org/proper/commons-math/), the JAMA project (http://math.nist.gov/javanumerics/jama/), and the octave-java package from the Octave-Forge project (http://octave.sourceforge.net/java/). Relevant notices are supplied in the notices folder of the distribution. Such code is included in JIDT however and does not need to be installed separately.

B. Contents of distribution

The contents of the current (version 1.0) JIDT (full) distribution are as follows:

- The top level folder contains the infodynamics.jar library file, a GNU GPL v3 license, a readme.txt file and an ant build.xml script for (re-)building the code (see Section III F);
- The java folder contains source code for the library in the source subfolder (described in Section III C), and unit tests in the unittests subfolder (see Section III E).
- The javadocs folder contains automatically generated Javadocs from the source code, as discussed in Section III G.
- The demos folder contains several example applications of the software, described in Section IV, sorted into folders to indicate which environment they are intended to run in, i.e. java, octave (which is compatible with MATLAB) and python. There is also a data folder here containing sample data sets for these demos and unit tests.
- The notices folder contains notices and licenses pertaining to derivations of other open source code used in this project.

C. Source code and estimators implemented

The Java source code for the JIDT library contained in the java/source folder is organised into the following Java packages (which map directly to subdirectories):

- infodynamics.measures contains all of the classes implementing the information-theoretic measures, split into:
 - infodynamics.measures.discrete containing all of the measures for discrete data;

TABLE III. An outline of which estimation techniques are implemented for each relevant information-theoretic measure. The \checkmark symbol indicates that the measure is implemented for the given estimator and is applicable to both univariate and multivariate time-series (e.g. collective transfer entropy, where the source is multivariate), while the addition of superscript 'u' (i.e. \checkmark^u) indicates the measure is implemented for univariate time-series only. The section numbers and equation numbers refer to the definitions in the Appendix for the expected and local values (where provided) for each measure. Also, while the KSG estimator is not applicable for entropy, the \star symbol there indicates the implementation of the estimator by Kozachenko and Leonenko [95] for entropy (which the KSG technique is based on for MI; see Appendix B 2 c). Finally, † indicates that the (continuous) predictive information calculators are not available in the v1.0 release but are available via the project SVN and future releases.

Measure			Discrete	Continuous estimators			
			estimator	Gaussian	Box-Kernel	Kraskov et al.(KSG)	Permutation
Name	Notation	Defined at	§B1	§B 2 a	§B 2 b	§B 2 c	§B 2 d
Entropy	H(X)	Eq. (A1,A32)	√	√	✓	*	
Entropy rate	$H_{\mu X}$	Eq. (A18,A48)	✓	Use two multivariate entropy calculators			
Mutual information (MI)	I(X;Y)	Eq. (A6,A41)	√	√	✓	✓	
Conditional MI	$I(X;Y\mid Z)$	Eq. (A11,A44)	√	√		✓	
Multi-information	$I(\mathbf{X})$	Eq. (A7,A47)	√		\checkmark^u	\checkmark^u	
Transfer entropy (TE)	$T_{Y \to X}$	Eq. (A25,A54)	√	√	✓	✓	\checkmark^u
Conditional TE	$T_{Y \to X Z}$	Eq. (A29,A56)	√	\checkmark^u		\checkmark^u	
Active information storage	A_X	Eq. (A23,A52)	√	\checkmark^u	\checkmark^u	\checkmark^u	
Predictive information	E_X	Eq. (A21,A50)	√	\dagger^u	\dagger^u	\dagger^u	
Separable information	S_X	Eq. (A31)	√				

- infodynamics.measures.continuous which at the top level contains Java interfaces for each of the measures as applied to continuous data, then a set of sub-packages (gaussian, kernel, kozachenko, kraskov and symbolic) which map to each estimator type in Section IIB and contain implementations of such estimators for the interfaces defined for each measure (Section IIID describes the object-oriented design used here). Table III identifies which estimators are measured for each estimator type;
- infodynamics.measures.mixed includes experimental discrete-to-continuous MI calculators, though these are not discussed in detail here.
- infodynamics.utils contains classes providing a large number of utility functions for the measures (e.g. matrix manipulation, file reading/writing including in Octave text format);
- infodynamics.networkinference contains implementations of higher-level algorithms which use the information-theoretic calculators to infer an effective network structure from time-series data (see Section IV F).

As outlined above, Table III describes which estimators are implemented for each measure. This effectively maps the definitions of the measures in Section II A to the estimators in Section II B (note that the efficiency of these estimators is also discussed in Section II A). All estimators provide the corresponding *local* information-theoretic measures (as introduced in Appendix A 3). Also, for the most part, the estimators include a generalisation to multivariate \mathbf{X} , \mathbf{Y} , etc., as identified in the table.

D. JIDT architecture

The measures for continuous data have been organised in a strongly *object-oriented* fashion.⁶ Fig. III D provides a sample (partial) Unified Modeling Language (UML) class diagram of the implementations of the conditional mutual information (Eq. (A11)) and transfer entropy (Eq. (A25)) measures using KSG estimators (Appendix B 2 c). This diagram shows the typical object-oriented hierarchical structure of the implementations of various estimators for each measure. The class hierarchy is organised as follows.

Interfaces at the top layer define the available *methods* for each measure. At the top of this figure we see the ConditionalMutualInfoCalculatorMultiVariate and TransferEntropyCalculator interfaces which define the methods each estimator *class* for a given measure must implement. Such interfaces are defined for each information-theoretic measure in the infodynamics.measures.continuous package.

⁶ This is also the case for the measures for discrete data, though to a lesser degree and without multiple estimator types, so this is not focussed on here.

Abstract classes ⁷ at the intermediate layer provide basic functionality for each measure. Here, we have abstract classes ConditionalMutualInfoMultiVariateCommon and TransferEntropyCalculatorViaCondMutualInfo which implement the above interfaces, providing common code bases for the given measures that various child classes can build on to specialise themselves to a particular estimator type. For instance, the TransferEntropyCalculatorViaCond-MutualInfo class provides code which abstractly uses a ConditionalMutualInfoCalculatorMultiVariate interface in order to make transfer entropy calculations, but does not concretely specify which type of conditional MI estimator to use, nor fully set its parameters.

Child classes at the lower layers add specialised functionality for each estimator type for each measure. These child classes inherit from the above parent classes, building on the common code base to add specialisation code for the given estimator type. Here that is the KSG estimator type. The child classes at the bottom of the hierarchy have no remaining abstract functionality, and can thus be used to make the appropriate information-theoretic calculation. We see that ConditionalMutualInfoCalculatorMultiVariateKraskov begins to specialise ConditionalMutualInfoMultiVariateCommon for KSG estimation, with further specialisation by its child class ConditionalMutualInfoCalculatorMultiVariateKraskov1 which implements the KSG algorithm 1 (Eq. (B4)). Not shown here is ConditionalMutualInfoCalculatorMultiVariateKraskov2 which implements the KSG algorithm 2 (Eq. (B5)) and has similar class relationships. We also see that TransferEntropyCalculatorKraskov specialises TransferEntropyCalculatorViaCondMutualInfoCalculatorMultiVariateKraskov2, not shown) as the specific implementation of ConditionalMutualInfoCalculatorMultiVariate. The implementations of these interfaces for other estimator types (e.g. TransferEntropyCalculatorGaussian) sit at the same level here inheriting from the common abstract classes above.

This type of object-oriented hierarchical structure delivers two important benefits: i. the *decoupling* of common code away from specific estimator types and into common parent classes allows code re-use and simpler maintenance, and ii. the use of interfaces delivers *subtype polymorphism* allowing *dynamic dispatch*, meaning that one can write code to compute a given measure using the methods on its interface and only specify the estimator type at runtime (see a demonstration in Section IV A 8).

E. Validation

The calculators in JIDT are validated using a set of *unit tests* (distributed in the java/unittests folder). Unit testing is a method of testing software by the use of a set of small test cases which call parts of the code and check the output against expected values, flagging errors if they arise. The unit tests in JIDT are implemented via the JUnit framework version 3 (http://www.junit.org/). They can be run via the ant script (see Section III F).

At a high level, the unit tests include validation of the results of information-theoretic calculations applied to the sample data in demos/data against measurements from various other existing toolkits, e.g.:

- The KSG estimator (Appendix B 2c) for MI is validated against values produced from the MILCA toolkit [94, 106, 107];
- The KSG estimator for conditional MI and TE is validated against values produced from scripts within TREN-TOOL [84];
- The discrete and box-kernel estimators for TE are validated against the plots in the original paper on TE by Schreiber [22] (see Section IV D);
- The Gaussian estimator for TE (Appendix B2a) is verified against values produced from (a modified version of) the computeGranger.m script of the ChaLearn Connectomics Challenge Sample Code [113].

Further code coverage by the unit tests is planned in future work.

F. (Re-)building the code

Users may wish to build the code, perhaps if they are directly accessing the source files via SVN or modifying the files. The source code may be compiled manually of course, or in your favourite IDE (Integrated Development

⁷ Abstract classes provide implementations of some but not all methods required for a class, so they cannot be directly instantiated themselves but child classes which provide implementations for the missing methods and may be instantiated.

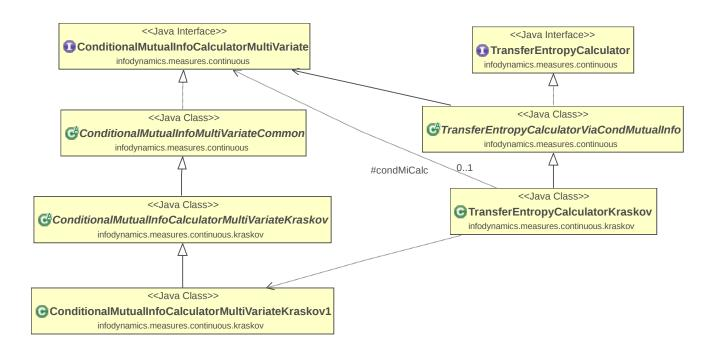


FIG. 2. Partial UML class diagram of the implementations of the conditional mutual information (Eq. (A11)) and transfer entropy (Eq. (A25)) measures using KSG estimators. As explained in the main text, this diagram shows the typical *object-oriented* structure of the implementations of various estimators for each measure. The relationships indicated on the class diagram are as follows: dotted lines with hollow triangular arrow heads indicate the realisation or *implementation* of an interface by a class; solid lines with hollow triangular arrow heads indicate the generalisation or *inheritance* of a child or subtype from a parent or superclass; lines with plain arrow heads indicate that one class *uses* another (with the solid line indicating direct usage and dotted line indicating indirect usage via the superclass).

Environment). JIDT also provides an ant build script, build.xml, to guide and streamline this process. Apache ant – see http://ant.apache.org/ – is a command-line tool to build various interdependent targets in software projects, much like the older style Makefile for C/C++.

To build any of the following targets using build.xml, either integrate build.xml into your IDE and run the selected <targetName>, or run ant <targetName> from the command line in the top-level directory of the distribution, where <targetName> may be any of the following:

- build or jar (this is the default if no <targetName> is supplied) creates a jar file for the JIDT library;
- compile compiles the JIDT library and unit tests;
- junit runs the unit tests;
- javadocs generates automated Javadocs from the formatted comments in the source code;
- jardist packages the JIDT jar file in a distributable form, as per the jar-only distributions of the project;
- dist runs unit tests, and packages the JIDT jar file, Javadocs, demos, etc. in a distributable form, as per the full distributions of the project;
- clean delete all compiled code etc. built by the above commands.

G. Documentation and support

Documentation to guide users of JIDT is composed of:

1. This manuscript!

- 2. The Javadocs contained in the javadocs folder of the distribution (main page is index.html), and available online via the Documentation page of the project wiki (see Table II). Javadocs are html formatted documentation for each package, class and interface in the library, which are automatically created from formatted comments in the source code. The Javadocs are very useful tools for users, since they provide specific details about each class and their methods, in more depth than we are able to do here; for example which properties may be set for each class. The Javadocs can be (re-)generated using ant as described in Section III F.
- 3. The demos; as described further in Section IV, on the Demos wiki page (see Table II), and the individual wiki page for each demo;
- 4. The project wiki pages (accessed from the project home page, see Table II) provide additional information on various features, e.g. how to use JIDT in MATLAB or Octave and Python;
- 5. The unit tests (as described in Section IIIE) provide additional examples on how to run the code.

You can also join our email discussion group jidt-discuss on Google Groups (see URL in Table II) or browse past messages, for announcements, asking questions, etc.

IV. JIDT CODE DEMONSTRATIONS

In this section, we describe some simple demonstrations on how to use the JIDT library. Several sets of demonstrations are included in the JIDT distribution, some of which are described here. More detail is provided for each demo on its wiki page, accessible from the main Demos wiki page (see Table II). We begin with the main set of Simple Java Demos, focusing in particular on a detailed walk-through of using a KSG estimator to compute transfer entropy since the calling pattern here is typical of all estimators for continuous data. Subsequently, we provide more brief overviews of other examples available in the distribution, including how to run the code in MATLAB, GNU Octave and Python, implementing the transfer entropy examples from Schreiber [22], and computing spatiotemporal profiles of information dynamics in Cellular Automata.

A. Simple Java Demos

The primary set of demos is the "Simple Java Demos" set at demos/java in the distribution. This set contains eight standalone Java programs to demonstrate simple use of various aspects of the toolkit. This set is described further at the SimpleJavaExamples wiki page (see Table II).

The Java source code for each program is located at demos/java/infodynamics/demos in the JIDT distribution, and shell scripts (with mirroring batch files for Windows⁸) to run each program are found at demos/java/. The shell scripts demonstrate how to compile and run the programs from command line, e.g. example1TeBinaryData.sh contains the following commands:

```
# Make sure the latest source file is compiled.

javac -classpath "../../infodynamics.jar" "infodynamics/demos/Example1TeBinaryData.java"

# Run the example:

java -classpath ".:../../infodynamics.jar" infodynamics.demos.Example1TeBinaryData
```

Listing 1. Shell script example1TeBinaryData.sh.

The examples focus on various transfer entropy estimators (though similar calling paradigms can be applied to all estimators), including:

- 1. computing transfer entropy on binary (discrete) data;
- 2. computing transfer entropy for specific channels within multidimensional binary data;
- 3. computing transfer entropy on *continuous* data using *kernel estimation*;
- 4. computing transfer entropy on *continuous* data using KSG estimation;

⁸ The batch files are not included in release v1.0, but are currently available via the SVN repository and will be distributed in future releases.

- 5. computing multivariate transfer entropy on multidimensional binary data;
- 6. computing mutual information on continuous data, using dynamic dispatch or late-binding to a particular estimator;
- 7. computing transfer entropy from an *ensemble* of time-series samples;
- 8. computing transfer entropy on continuous data using binning then discrete calculation.

In the following, we explore selected salient examples in this set. We begin with Example1TeBinaryData.java and Example4TeContinuousDataKraskov.java as typical calling patterns to use estimators for discrete and continuous data respectively, then add extensions for how to compute local measures and statistical significance, use ensembles of samples, handle multivariate data and measures, and dynamic dispatch.

1. Typical calling pattern for an information-theoretic measure on discrete data

Example1TeBinaryData.java (see Listing 2) provides a typical calling pattern for calculators for **discrete data**, using the infodynamics.measures.discrete.TransferEntropyCalculatorDiscrete class. While the specifics of some methods may be slightly different, the general calling paradigm is the same for all discrete calculators.

```
int arrayLengths = 100;
   RandomGenerator rg = new RandomGenerator();
2
   // Generate some random binary data:
3
   int[] sourceArray = rg.generateRandomInts(arrayLengths, 2);
   int[] destArray = new int[arrayLengths];
   destArray[0] = 0;
   System.arraycopy(sourceArray, 0, destArray, 1, arrayLengths - 1);
   // Create a TE calculator and run it:
8
   TransferEntropyCalculatorDiscrete teCalc = new TransferEntropyCalculatorDiscrete(2, 1);
   teCalc.initialise();
10
   teCalc.addObservations(sourceArray, destArray);
   double result = teCalc.computeAverageLocalOfObservations();
```

Listing 2. Estimation of TE from discrete data; source code adapted from Example1TeBinaryData.java.

The data type used for all discrete data are int[] time-series arrays (indexed by time). Here we are computing TE for univariate time series data, so sourceArray and destArray at line 4 and line 5 are single dimensional int[] arrays. Multidimensional time series are discussed in Section IV A 6.

The first step in using any of the estimators is to construct an instance of them, as per line 9 above. Parameters/properties for calculators for discrete data are *only* supplied in the constructor at line 9 (this is not the case for continuous estimators, see Section IV A 2). See the Javadocs for each calculator for descriptions of which parameters can be supplied in their constructor. The arguments for the TE constructor here include: the number of discrete values (M=2), which means the data can take values $\{0,1\}$ (the allowable values are always enumerated $0,\ldots,M-1$); and the embedded history length k=1. Note that for measures such as TE and AIS which require embeddings of time-series variables, the user must provide the embedding parameters here.

All calculators must be initialised before use or re-use on new data, as per the call to initialise() at line 10. This call clears any PDFs held inside the class, The initialise() method provides a mechanism by which the same object instance may be used to make separate calculations on multiple data sets, by calling it in between each application (i.e. looping from line 12 back to line 10 for a different data set – see the full code for Example1TeBinaryData.java for an example).

The user then supplies the data to construct the PDFs with which the information-theoretic calculation is to be made. Here, this occurs at line 11 by calling the addObservations() method to supply the source and destination time series values. This method can be called multiple times to add multiple sample time-series before the calculation is made (see further commentary for handling ensembles of samples in Section IV A 5).

Finally, with all observations supplied to the estimator, the resulting transfer entropy may be computed via computeAverageLocalOfObservations() at line 12. The information-theoretic measurement is returned in bits for all discrete calculators. In this example, since the destination copies the previous value of the (randomised) source, then result should approach 1 bit.

2. Typical calling pattern for an information-theoretic measure on continuous data

Before outlining how to use the continuous estimators, we note that the discrete estimators above may be applied to continuous double[] data sets by first binning them to convert them to int[] arrays, using either MatrixUtils.discretise(double data[], int numBins) for even bin sizes or MatrixUtils.discretiseMaxEntropy(double data[], int numBins) for maximum entropy binning (see Example8TeContinuousDataByBinning). This is very efficient, however as per Section IIB it is more accurate to use an estimator which utilises the continuous nature of the data.

As such, we now review the use of a KSG estimator (Appendix B2c) to compute transfer entropy (Eq. (A25)), as a standard calling pattern for all estimators applied to continuous data. The sample code in Listing 3 is adapted from Example4TeContinuousDataKraskov.java. (That this is a standard calling pattern can easily be seen by comparing to Example3TeContinuousDataKernel.java, which uses a box-kernel estimator but has very similar method calls, except for which parameters are passed in).

```
double[] sourceArray, destArray;
// ...
// Import values into sourceArray and destArray
// ...
TransferEntropyCalculatorKraskov teCalc = new TransferEntropyCalculatorKraskov();
teCalc.setProperty("k", "4");
teCalc.initialise(1);
teCalc.setObservations(sourceArray, destArray);
double result = teCalc.computeAverageLocalOfObservations();
```

Listing 3. Use of KSG estimator to compute transfer entropy; adapted from Example4TeContinuousDataKraskov.java

Notice that the calling pattern here is almost the same as that for discrete calculators, as seen in Listing 2, with some minor differences outlined below.

Of course, for continuous data we now use double[] arrays (indexed by time) for the univariate time-series data here at line 1. Multidimensional time series are discussed in Section IV A 7.

As per discrete calculators, we begin by constructing an instance of the calculator, as per line 5 above. Here however, parameters for the operation of the estimator are not only supplied via the constructor (see below). As such, all classes offer a constructor with no arguments, while only some implement constructors which accept certain parameters for the operation of the estimator.

Next, almost all relevant properties or parameters of the estimators can be supplied by passing key-value pairs of String objects to the setProperty(String, String) method at line 6. The key values for properties which may be set for any given calculator are described in the Javadocs for the setProperty method for each calculator. Properties for the estimator may be set by calling setProperty at any time; in most cases the new property value will take effect immediately, though it is only guaranteed to hold after the next initialisation (see below). At line 6, we see that property "k" (shorthand for ConditionalMutualInfoCalculatorMultiVariateKraskov.PROP_K) is set to the value "4". As described in the Javadocs for TransferEntropyCalculatorKraskov.setProperty, this sets the number of nearest neighbours K to use in the KSG estimation in the full joint space. Properties can also easily be extracted and set from a file, see Example6LateBindingMutualInfo.java.

As per the discrete calculators, all continuous calculators must be initialised before use or re-use on new data (see line 7). This clears any PDFs held inside the class, but additionally finalises any property settings here. Also, the initialise() method for continuous estimators may accept some parameters for the calculator – here it accepts a setting for the k embedded history length parameter for the transfer entropy (see Eq. (A25)). Indeed, there may be several overloaded forms of initialise() for a given class, each accepting different sets of parameters. For example, the TransferEntropyCalculatorKraskov used above offers an initialise(k, tau_k, 1, tau_1, u) method taking arguments for both source and target embedding lengths k and l, embedding delays τ_k and τ_l (see Appendix A 2), and source-target delay u (see Eq. (A27)). Note that currently such embedding parameters must be supplied by the user, although we intend to implement automated embedding parameter selection in the future. Where a parameter is not supplied, the value given for it in a previous call to initialise() or setProperty() (or otherwise its default value) is used.

The supply of samples is also subtly different for continuous estimators. Primarily, all estimators offer the setObservations() method (line 8) for supplying a single time-series of samples (which can only be done once). See Section IV A 5 for how to use multiple time-series realisations to construct the PDFs via an addObservations() method.

Finally, the information-theoretic measurement (line 9) is returned in *either bits or nats* as per the standard definition for this type of estimator in Section IIB (i.e. bits for discrete, kernel and permutation estimators; nats for Gaussian and KSG estimators).

At this point (before or after line 9) once all observations have been supplied, there are other quantities that the user may compute. These are described in the next two subsections.

3. Local information-theoretic measures

Listing 4 computes the *local* transfer entropy (Eq. (A54)) for the observations supplied earlier in Listing 3:

```
double[] localTE = teCalc.computeLocalOfPreviousObservations();
```

Listing 4. Computing local measures after Listing 3; adapted from Example4TeContinuousDataKraskov.java.

Each calculator (discrete or continuous) provides a computeLocalOfPreviousObservations() method to compute the relevant local quantities for the given measure (see Appendix A 3). This method returns a double[] array of the local values (local TE here) at every time step n for the supplied time-series observations. For TE estimators, note that the first k values (history embedding length) will have value zero, since local TE is not defined without the requisite history being available.⁹

4. Null distribution and statistical significance

For the observations supplied earlier in Listing 3, Listing 5 computes a distribution of surrogate TE values obtained via resampling under the null hypothesis that sourceArray and destArray have no temporal relationship (as described in Appendix A 5).

```
EmpiricalMeasurementDistribution dist = teCalc.computeSignificance(1000);
```

Listing 5. Computing null distribution after Listing 3; adapted from Example3TeContinuousDataKernel.java.

The method computeSignificance() is implemented for all MI and conditional MI based measures (including TE), for both discrete and continuous estimators. It returns an EmpiricalMeasurementDistribution object, which contains a double[] array distribution of an empirical distribution of values obtained under the null hypothesis (the sample size for this distribution is specified by the argument to computeSignificance()). The user can access the mean and standard deviation of the distribution, a *p*-value of whether these surrogate measurements were greater than the actual TE value for the supplied source, and a corresponding *t*-score (which assumes a Gaussian distribution of surrogate scores) via method calls on this object (see Javadocs for details).

Some calculators (discrete and Gaussian) overload the method computeSignificance() (without an input argument) to return an object encapsulating an *analytically* determined *p*-value of surrogate distribution where this is possible for the given estimation type (see Appendix A 5). The availability of this method is indicated when the calculator implements the AnalyticNullDistributionComputer interface.

5. Ensemble approach: using multiple trials or realisations to construct PDFs

Now, the use of setObservations() for continuous estimators implies that the PDFs are computed from a single stationary time-series realisation. One may supply multiple time-series realisations (e.g. as multiple stationary trials from a brain-imaging experiment) via the following alternative calling pattern to line 8 in Listing 3:

```
teCalc.startAddObservations();

8.b teCalc.addObservations(sourceArray1, destArray1);

8.c teCalc.addObservations(sourceArray2, destArray2);

8.d teCalc.addObservations(sourceArray3, destArray3);

8.e // ...

8.f teCalc.finaliseAddObservations();
```

Listing 6. Supply of multiple time-series realisations as observations for the PDFs; an alternative to line 8 in Listing 3. Code is adapted from Example7EnsembleMethodTeContinuousDataKraskov.java

⁹ The return format is more complicated if the user has supplied observations via several addObservations() calls rather than setObservations(); see the Javadocs for computeLocalOfPreviousObservations() for details.

Computations on the PDFs constructed from this data can then follow as before. Note that other variants of addObservations() exist, e.g. which pull out sub-sequences from the time series arguments; see the Javadocs for each calculator to see the options available. Also, for the discrete estimators, addObservations() may be called multiple times directly without the use of a startAddObservations() or finaliseAddObservations() method. This type of calling pattern may be used to realise an ensemble approach to constructing the PDFs (see Gomez-Herrero et al. [97]; Wibral et al. [29]; Lindner et al. [84] and Wollstadt et al. [102]), in particular by supplying only short corresponding (stationary) parts of each trial to generate the PDFs for that section of an experiment.

6. Joint-variable measures on multivariate discrete data

For calculations involving **joint variables** from **multivariate discrete data** time-series (e.g. collective transfer entropy, see Appendix A 2), we use the *same* discrete calculators (unlike the case for continuous-valued data in Section IV A 7). This is achieved with one simple pre-processing step, as demonstrated by Example5TeBinaryMultivarTransfer.-java:

```
int[][] source, dest;
2
      Import binary values into the arrays,
3
4
       with two columns each.
   // ...
5
   TransferEntropyCalculatorDiscrete teCalc = new TransferEntropyCalculatorDiscrete(4, 1);
   teCalc.initialise();
8
   teCalc.addObservations(
      MatrixUtils.computeCombinedValues(source, 2),
9
      MatrixUtils.computeCombinedValues(dest, 2));
10
   double result = teCalc.computeAverageLocalOfObservations();
```

Listing 7. Java source code adapted from Example5TeBinaryMultivarTransfer.java.

We see that the multivariate discrete data is represented using two-dimensional int[][] arrays at line 1, where the first array index (row) is time and the second (column) is variable number.

The important pre-processing at line 9 and line 10 involves combining the joint vector of discrete values for each variable at each time step into a single discrete number; i.e. if our joint vector source[t] at time t has v variables, each with M possible discrete values, then we can consider the joint vector as a v-digit base-M number, and directly convert this into its decimal equivalent. The computeCombinedValues() utility in infodynamics.utils.MatrixUtils performs this task for us at each time step, taking the int[][] array and the number of possible discrete values for each variable M=2 as arguments. Note also that when the calculator was constructed at line 6, we need to account for the total number of possible combined discrete values, being $M^v=4$ here.

7. Joint-variable measures on multivariate continuous data

For calculations involving joint variables from multivariate continuous data time-series, JIDT provides *sepa-rate* calculators to be used. Example6LateBindingMutualInfo.java demonstrates this for calculators implementing the MutualInfoCalculatorMultiVariate interface: ¹⁰

```
double[][] variable1, variable2;
MutualInfoCalculatorMultiVariate miCalc;

// ...

// Import continuous values into the arrays

// and instantiate miCalc

// ...

miCalc.initialise(2, 2);
miCalc.setObservations(variable1, variable2);
double miValue = miCalc.computeAverageLocalOfObservations();
```

Listing 8. Java source code adapted from Example6LateBindingMutualInfo.java.

¹⁰ In fact, for MI, JIDT does not actually define a separate calculator for univariates – the multivariate calculator MutualInfoCalculatorMultiVariate provides interfaces to supply univariate double[] data where each variable is univariate.

First, we see that the multivariate continuous data is represented using two-dimensional double[][] arrays at line 1, where (as per Section IV A 6) the first array index (row) is time and the second (column) is variable number. The instantiating of a class implementing the MutualInfoCalculatorMultiVariate interface to make the calculations is not shown here (but is discussed separately in Section IV A 8).

Now, a crucial step in using the multivariate calculators is specifying in the arguments to initialise() the number of dimensions (i.e. the number of variables or columns) for each variable involved in the calculation. At line 7 we see that each variable in the MI calculation has two dimensions (i.e. there will be two columns in each of variable1 and variable2).

Other interactions with these multivariate calculators follow the same form as for the univariate calculators.

8. Coding to interfaces; or dynamic dispatch

Listing 8 (Example6LateBindingMutualInfo.java) also demonstrates the manner in which a user can write code to use the *interfaces* defined in infodynamics.measures.continuous – rather than any particular *class* implementing that measure – and dynamically alter the instantiated class implementing this interface at runtime. This is known as *dynamic dispatch*, enabled by the *polymorphism* provided by the interface (described at Section IIID). This is a useful feature in object-oriented programming where, here, a user wishes to write code which requires a particular measure, and dynamically switch-in different estimators for that measure at runtime. For example, in Listing 8 we may normally use a KSG estimator, but switch-in a linear-Gaussian estimator if we happen to know our data is Gaussian.

To use dynamic dispatch with JIDT:

- 1. Write code to use an interface for a calculator (e.g. MutualInfoCalculatorMultiVariate in Listing 8), rather than to directly use a particular implementing class (e.g. MutualInfoCalculatorMultiVariateKraskov);
- 2. Instantiate the calculator object by *dynamically* specifying the implementing class (compare to the static instantiation at line 5 of Listing 3), e.g. using a variable name for the class as shown in Listing 9:

```
String implementingClass;

// Load the name of the class to be used into the

5.c // variable implementingClass

5.d miCalc = (MutualInfoCalculatorMultiVariate) Class.forName(implementingClass).newInstance();
```

Listing 9. Dynamic instantiation of a mutual information calculator, belonging at line 5 in Listing 8. Adapted from Example6LateBindingMutualInfo.java.

Of course, to be truly dynamic, the value of implementingClass should not be hard-coded but must be somehow set by the user. For example, in the full Example6LateBindingMutualInfo.java it is set from a properties file.

B. MATLAB / Octave Demos

The "Octave/MATLAB code examples" set at demos/octave in the distribution provide a basic set of demonstration scripts for using the toolkit in GNU Octave or MATLAB. The set is described in some detail at the OctaveMatlabExamples wiki page (Table II). See Section III A regarding installation requirements for running the toolkit in Octave, with more details at the UseInOctaveMatlab wiki page (see Table II).

The scripts in this set mirror the Java code in the "Simple Java Demos" set (Section IVA), to demonstrate that anything which JIDT can do in a Java environment can also be done in MATLAB/Octave. The user is referred to the distribution or the OctaveMatlabExamples wiki page for more details on the examples. An illustrative example is provided in Listing 10, which converts Listing 2 into MATLAB/Octave:

```
javaaddpath('../../infodynamics.jar');
sourceArray=(rand(100,1)>0.5)*1;
destArray = [0; sourceArray(1:99)];
teCalc=javaObject('infodynamics.measures.discrete.TransferEntropyCalculatorDiscrete', 2, 1);
teCalc.initialise();
teCalc.addObservations(
    octaveToJavaIntArray(sourceArray),
    octaveToJavaIntArray(destArray));
result = teCalc.computeAverageLocalOfObservations()
```

Listing 10. Estimation of TE from discrete data in MATLAB/Octave; adapted from example1TeBinaryData.m

This example illustrates several important steps for using JIDT from a MATLAB/Octave environment:

- 1. Specify the classpath (i.e. the location of the infodynamics.jar library) before using JIDT with the function javaaddpath(samplePath) (at line 1);
- 2. Construct classes using the javaObject() function (see line 4);
- 3. Use of objects is otherwise almost the same as in Java itself, however:
 - (a) In Octave, conversion between native array data types and Java arrays is not straightforward; we recommend using the supplied functions for such conversion in demos/octave, e.g. octaveToJavaIntArray.m. These are described on the OctaveJavaArrayConversion wiki page (Table II), and see example use in line 7 here, and in example2TeMultidimBinaryData.m and example5TeBinaryMultivarTransfer.m.
 - (b) In Java arrays are indexed from 0, whereas in Octave or MATLAB these are indexed from 1. So when you call a method on a Java object such as MatrixUtils.select(double data, int fromIndex, int length) even from within MATLAB/Octave you must be aware that fromIndex will be indexed from 0 inside the toolkit, not 1!

C. Python Demos

Similarly, the "Python code examples" set at demos/python in the distribution provide a basic set of demonstration scripts for using the toolkit in Python. The set is described in some detail at the PythonExamples wiki page (Table II). See Section III A regarding installation requirements for running the toolkit in Python, with more details at the UseInPython wiki page (Table II).

Again, the scripts in this set mirror the Java code in the "Simple Java Demos" set (Section IV A), to demonstrate that anything which JIDT can do in a Java environment can also be done in Python.

Note that this set uses the JPype library (http://jpype.sourceforge.net/) to create the Python-Java interface, and the examples would need to be altered if you wish to use a different interface. The user is referred to the distribution or the PythonExamples wiki page for more details on the examples.

An illustrative example is provided in Listing 11, which converts Listing 2 into Python:

```
from jpype import *
import random
startJVM(getDefaultJVMPath(), "-ea", "-Djava.class.path=../../infodynamics.jar")
destArray = [random.randint(0,1) for r in xrange(100)]
destArray = [0] + sourceArray[0:99];
teCalcClass = JPackage("infodynamics.measures.discrete").TransferEntropyCalculatorDiscrete
teCalc = teCalcClass(2,1)
teCalc.initialise()
teCalc.addObservations(sourceArray, destArray)
result = teCalc.computeAverageLocalOfObservations()
shutdownJVM()
```

Listing 11. Estimation of TE from discrete data in Python; adapted from example1TeBinaryData.py

This example illustrates several important steps for using JIDT from Python via JPype:

- 1. Import the relevant packages from JPype (line 1);
- 2. Start the JVM and specify the classpath (i.e. the location of the infodynamics.jar library) before using JIDT with the function startJVM() (at line 3);
- 3. Construct classes using a reference to their package (see line 6 and line 7);
- 4. Use of objects is otherwise almost the same as in Java itself, however conversion between native *array* data types and Java arrays can be tricky see comments on the UseInPython wiki page (see Table II).
- 5. Shutdown the JVM when finished (line 11).

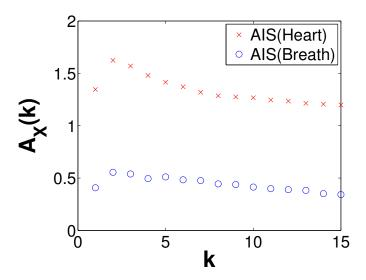


FIG. 3. Active information storage (AIS) computed by the KSG estimator (K = 4 nearest neighbours) as a function of embedded history length k for the heart and breath rate time-series data.

D. Schreiber's Transfer Entropy Demos

The "Schreiber Transfer Entropy Demos" set at demos/octave/SchreiberTransferEntropyExamples in the distribution recreates the original examples introducing transfer entropy by Schreiber [22]. The set is described in some detail at the SchreiberTeDemos wiki page (see Table II). The demo can be run in MATLAB or Octave.

The set includes computing TE with a discrete estimator for data from a Tent Map simulation, with a box-kernel estimator for data from a Ulam Map simulation, and again with a box-kernel estimator for heart and breath rate data from a sleep apnea patient¹¹ (see Schreiber [22] for further details on all of these examples and map types). Importantly, the demo shows correct values for important parameter settings (e.g. use of bias correction) which were not made clear in the original paper.

We also revisit the heart-breath rate analysis using a KSG estimator, demonstrating how to select embedding dimensions k and l for this data set. As an example, we show in Fig. 3 a calculation of AIS (Eq. (A23)) for the heart and breath rate data, using a KSG estimator with K=4 nearest neighbours, as a function of embedding length k. This plot is produced by calling the MATLAB function: activeInfoStorageHeartBreathRatesKraskov(1:15, 4). Ordinarily, as an MI the AIS will be non-decreasing with k, while an observed increase may be simply because bias in the underlying estimator increases with k (as the statistical power of the estimator is exhausted). This is not the case however when we use an underlying KSG estimator, since the bias is automatically subtracted away from the result. As such, we can use the peak of this plot to suggest that an embedded history of k=2 for both heart and breath time-series is appropriate to capture all relevant information from the past without adding more spurious than relevant information as k increases. (The result is stable with the number of nearest neighbours K.) We then continue on to use those embedding lengths for further investigation with the TE in the demonstration code.

E. Cellular Automata Demos

The "Cellular Automata Demos" set at demos/octave/CellularAutomata in the distribution provide a standalone demonstration of the utility of *local* information dynamics profiles. The scripts allow the user to reproduce the key results from Lizier et al. [21, 23, 45, 46]; Lizier [15]; Lizier and Mahoney [115] etc., i.e. plotting local information dynamics measures at every point in space-time in the cellular automata (CA). These results confirmed the longheld conjectures that gliders are the dominant information transfer entities in CAs, while blinkers and background domains are the dominant information storage components, and glider/particle collisions are the dominant information modification events.

¹¹ This data set was made available via the Santa Fe Institute time series contest held in 1991 [114] and redistributed with JIDT with kind permission from Andreas Weigend.

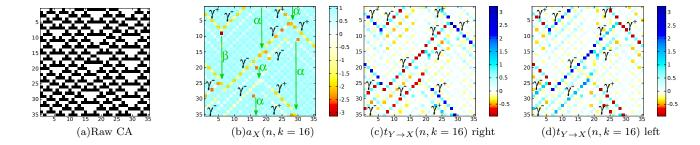


FIG. 4. Local information dynamics in ECA rule 54 for the raw values in (a) (black for "1", white for "0"). 35 time steps are displayed for 35 cells, and time increases down the page for all CA plots. All units are in bits, as per scales on the right-hand sides. (b) Local active information storage; Local apparent transfer entropy: (c) one cell to the right, and (d) one cell to the left per time step. NB: Reprinted with kind permission of Springer Science+Business Media from Lizier [73], in *Directed Information Measures in Neuroscience*, Understanding Complex Systems, edited by M. Wibral, R. Vicente, and J. T. Lizier (Springer, Berlin/Heidelberg, 2014) pp. 161–193.

The set is described in some detail at the CellularAutomataDemos wiki page (see Table II). The demo can be run in MATLAB or Octave. The main file for the demo is plotLocalInfoMeasureForCA.m, which can be used to specify a CA type to run and which measure to plot an information profile for. Several higher-level scripts are available to demonstrate how to call this, including DirectedMeasuresChapterDemo2013.m which was used to generate the figures by Lizier [73] (reproduced in Fig. 4).

F. Other Demos

The toolkit contains a number of other demonstrations, which we briefly mention here:

- The "Interregional Transfer demo" set at demos/java/interregionalTransfer/ is a higher-level example of computing information transfer between two regions of variables (e.g. brain regions in fMRI data), using multi-variate extensions to the transfer entropy, to infer effective connections between the regions. This demonstration implements the method originally described by Lizier et al. [33]. Further documentation is provided via the Demos wiki page (see Table II).
- The "Detecting interaction lags" demo set at demos/octave/DetectingInteractionLags shows how to use the transfer entropy calculators to investigate a source-destination lag that is different to 1 (the default). In particular, this demo was used to make the comparisons of using transfer entropy (TE) and momentary information transfer (MIT) [116] to investigate source-destination lags by Wibral et al. [86] (see Test cases Ia and Ib therein). In particular, the results show that TE is most suitable for investigating source-destination lags as MIT can be deceived by source memory, and also that symbolic TE (Appendix B 2 d) can miss important components of information in an interaction. Further documentation is provided via the Demos wiki page (see Table II).
- The "Null distribution" demo set at demos/octave/NullDistributions explores the match between analytic and resampled distributions of MI, conditional MI and TE under null hypotheses of no relationship between the data sets (see Appendix A 5). Further documentation is provided via the Demos wiki page (see Table II).

Finally, we note that demonstrations on using JIDT within several additional languages (Julia, Clojure and R) are currently available within the SVN repository only, and will be distributed in future releases.

V. CONCLUSION

We have described the Java Information Dynamics Toolkit (JIDT), an open-source toolkit available on Google code, which implements information-theoretic measures of dynamics via several different estimators. We have described the architecture behind the toolkit and how to use it, providing several detailed code demonstrations.

In comparison to related toolkits, JIDT provides implementations for a wider array of information-theoretic measures, with a wider variety of estimators implemented, adds implementations of local measures and statistical significance, and is standalone software. Furthermore, being implemented in Java, JIDT is platform agnostic and requires little to no installation, is fast, exhibits an intuitive object-oriented design, and can be used in MATLAB, Octave, Python and other environments.

JIDT has been used to produce results in publications by both this author and others [19, 21, 28, 40, 42, 70, 73, 86, 115, 117].

It may be complemented by the Java Partial Information Decomposition (JPID) toolkit [118, 119], which implements early attempts [120] to separately measure redundant and synergistic components of the conditional mutual information (see Appendix A 1).

We are planning the extension or addition of several important components in the future. Of highest priority: we are exploring the use of multi-threading and GPU computing, and automated parameter selection for time-series embedding. We will add additional implementations to complete Table III, and aim for larger code coverage by our unit tests. Most importantly however, we seek collaboration on the project from other developers in order to expand the capabilities of JIDT, and we will welcome volunteers who wish to contribute to the project.

ACKNOWLEDGMENTS

I am grateful to many collaborators and contacts who have tested JIDT in their applications, provided test data, found bugs, provided feedback, and reviewed this manuscript etc. These include primarily: X. Rosalind Wang, Michael Wibral, Oliver Cliff, Siddharth Pritam, Rommel Ceguerra, Ipek Özdemir and Oliver Obst; as well as: Sakyasingha Dasgupta, Heni Ben Amor, Mizuki Oka, Christoph Hartmann, Michael Harré and Patricia Wollstadt.

- [1] C. E. Shannon, Bell System Technical Journal 27, 379 (1948).
- [2] T. M. Cover and J. A. Thomas, Elements of Information Theory (Wiley Series in Telecommunications and Signal Processing) (Wiley-Interscience, New York, 1991).
- [3] D. J. C. MacKay, Information Theory, Inference, and Learning Algorithms (Cambridge University Press, Cambridge, 2003).
- [4] M. Prokopenko, F. Boschietti, and A. J. Ryan, Complexity 15, 11 (2009).
- [5] M. Mitchell, Complexity: A guided tour (Oxford University Press, New York, 2009).
- [6] M. Gell-Mann, The Quark and the Jaguar (W.H. Freeman, New York, 1994).
- [7] G. Tononi, O. Sporns, and G. M. Edelman, Proceedings of the National Academy of Sciences 91, 5033 (1994).
- [8] C. Adami, BioEssays: news and reviews in molecular, cellular and developmental biology 24, 1085 (2002).
- [9] M. Prokopenko, P. Wang, P. Valencia, D. Price, M. Foreman, and A. Farmer, Artificial Life 11, 407 (2005).
- [10] O. Miramontes, Complexity 1, 56 (1995).
- [11] R. V. Solé and S. Valverde, Physica A 289, 595 (2001).
- [12] M. Prokopenko, J. T. Lizier, O. Obst, and X. R. Wang, Physical Review E 84, 041116+ (2011).
- [13] R. V. Solé and S. Valverde, in *Complex Networks*, Lecture Notes in Physics, Vol. 650, edited by E. Ben-Naim, H. Frauenfelder, and Z. Toroczkai (Springer, Berlin / Heidelberg, 2004) pp. 189–207.
- [14] M. Piraveenan, M. Prokopenko, and A. Y. Zomaya, European Physical Journal B 67, 291 (2009).
- [15] J. T. Lizier, The Local Information Dynamics of Distributed Computation in Complex Systems, Springer Theses (Springer, Berlin / Heidelberg, 2013).
- [16] C. G. Langton, Physica D: Nonlinear Phenomena 42, 12 (1990).
- [17] P. Fernández and R. V. Solé, in *Power Laws, Scale-Free Networks and Genome Biology*, Molecular Biology Intelligence Unit, edited by E. V. Koonin, Y. I. Wolf, and G. P. Karev (Springer US, 2006) pp. 206–225.
- [18] M. Mitchell, in *Non-Standard Computation*, edited by T. Gramß, S. Bornholdt, M. Groß, M. Mitchell, and T. Pellizzari (Wiley-VCH Verlag GmbH & Co. KGaA, Weinheim, 1998) pp. 95–140.
- [19] X. R. Wang, J. M. Miller, J. T. Lizier, M. Prokopenko, and L. F. Rossi, PLoS ONE 7, e40084+ (2012).
- [20] P. Gong and C. van Leeuwen, PLoS Computational Biology 5 (2009).
- [21] J. T. Lizier, M. Prokopenko, and A. Y. Zomaya, in *Guided Self-Organization: Inception*, Emergence, Complexity and Computation, Vol. 9, edited by M. Prokopenko (Springer Berlin Heidelberg, 2014) pp. 115–158.
- [22] T. Schreiber, Physical Review Letters 85, 461 (2000).
- [23] J. T. Lizier, M. Prokopenko, and A. Y. Zomaya, Information Sciences 208, 39 (2012).
- [24] W. Bialek, I. Nemenman, and N. Tishby, Physica A: Statistical Mechanics and its Applications 302, 89 (2001), arXiv:physics/0103076.
- [25] J. P. Crutchfield and D. P. Feldman, Chaos 13, 25 (2003).
- [26] R. D. Beer and P. L. Williams, Cognitive Science (2014), in press.

- [27] C. J. Honey, R. Kötter, M. Breakspear, and O. Sporns, Proceedings of the National Academy of Sciences of the United States of America 104, 10240 (2007).
- [28] M. Wibral, R. Vicente, and J. T. Lizier, eds., *Directed Information Measures in Neuroscience* (Springer, Berlin, Heidelberg, 2014).
- [29] M. Wibral, R. Vicente, and M. Lindner, in *Directed Information Measures in Neuroscience*, Understanding Complex Systems, edited by M. Wibral, R. Vicente, and J. T. Lizier (Springer, Berlin/Heidelberg, 2014) pp. 3–36.
- [30] D. Marinazzo, G. Wu, M. Pellicoro, L. Angelini, and S. Stramaglia, PLoS ONE 7, e45026+ (2012).
- [31] S. Stramaglia, G.-R. Wu, M. Pellicoro, and D. Marinazzo, in 2012 Annual International Conference of the IEEE Engineering in Medicine and Biology Society (IEEE, 2012) pp. 3668–3671, arXiv:1203.3037.
- [32] L. Faes, G. Nollo, and A. Porta, Physical Review E 83, 051112+ (2011).
- [33] J. T. Lizier, J. Heinzle, A. Horstmann, J.-D. Haynes, and M. Prokopenko, Journal of Computational Neuroscience 30, 85 (2011).
- [34] R. Vicente, M. Wibral, M. Lindner, and G. Pipa, Journal of Computational Neuroscience 30, 45 (2011).
- [35] O. Stetter, D. Battaglia, J. Soriano, and T. Geisel, PLoS Computational Biology 8, e1002653+ (2012)
- [36] V. A. Vakorin, O. A. Krakovska, and A. R. McIntosh, Journal of Neuroscience Methods 184, 152 (2009).
- [37] S. Ito, M. E. Hansen, R. Heiland, A. Lumsdaine, A. M. Litke, and J. M. Beggs, PLoS ONE 6, e27431+ (2011).
- [38] V. Mäki-Marttunen, I. Diez, J. M. Cortes, D. R. Chialvo, and M. Villarreal, Frontiers in Neuroinformatics 7, 24+ (2013), arXiv:1310.3217.
- [39] W. Liao, J. Ding, D. Marinazzo, Q. Xu, Z. Wang, C. Yuan, Z. Zhang, G. Lu, and H. Chen, NeuroImage 54, 2683 (2011).
- [40] M. Wibral, J. T. Lizier, S. Vögler, V. Priesemann, and R. Galuske, Frontiers in Neuroinformatics 8, 1+ (2014).
- [41] L. Faes and A. Porta, in *Directed Information Measures in Neuroscience*, Understanding Complex Systems, edited by M. Wibral, R. Vicente, and J. T. Lizier (Springer Berlin Heidelberg, 2014) pp. 61–86.
- [42] C. Gómez, J. T. Lizier, M. Schaum, P. Wollstadt, C. Grützner, P. Uhlhaas, C. M. Freitag, S. Schlitt, S. Bölte, R. Hornero, and M. Wibral, Frontiers in Neuroinformatics 8, 9+ (2014).
- [43] J. R. Mahoney, C. J. Ellison, R. G. James, and J. P. Crutchfield, Chaos 21, 037112+ (2011).
- [44] L. Barnett, J. T. Lizier, M. Harré, A. K. Seth, and T. Bossomaier, Physical Review Letters 111, 177203+ (2013).
- [45] J. T. Lizier, M. Prokopenko, and A. Y. Zomaya, Physical Review E 77, 026110+ (2008).
- [46] J. T. Lizier, M. Prokopenko, and A. Y. Zomaya, Chaos 20, 037109+ (2010).
- [47] J. T. Lizier, M. Prokopenko, and A. Y. Zomaya, in Proceedings of the Eleventh International Conference on the Simulation and Synthesis of Living Systems (ALife XI), Winchester, UK, edited by S. Bullock, J. Noble, R. Watson, and M. A. Bedau (MIT Press, Cambridge, MA, 2008) pp. 374–381.
- [48] C. Damiani, S. Kauffman, R. Serra, M. Villani, and A. Colacci, in *Cellular Automata*, Lecture Notes in Computer Science, Vol. 6350, edited by S. Bandini, S. Manzoni, H. Umeo, and G. Vizzari (Springer, Berlin / Heidelberg, 2010) pp. 1–11.
- [49] C. Damiani and P. Lecca, in Fifth UKSim European Symposium on Computer Modeling and Simulation (EMS) (IEEE, 2011) pp. 129–134.
- [50] L. Sandoval, Entropy 16, 4443 (2014).
- [51] J. T. Lizier, S. Pritam, and M. Prokopenko, Artificial Life 17, 293 (2011).
- [52] J. T. Lizier, F. M. Atay, and J. Jost, Physical Review E 86, 026110+ (2012).
- [53] G. V. Steeg and A. Galstyan, in *Proceedings of the Sixth ACM international conference on Web search and data mining*, WSDM '13 (ACM, New York, NY, USA, 2013) pp. 3–12, arXiv:1208.4475.
- [54] M. Oka and T. Ikegami, PLoS ONE 8, e60398+ (2013).
- [55] T. L. Bauer, R. Colbaugh, K. Glass, and D. Schnizlein, in Proceedings of the Eighth Annual Cyber Security and Information Intelligence Research Workshop, CSIIRW '13 (ACM, New York, NY, USA, 2013).
- [56] M. Prokopenko, V. Gerasimov, and I. Tanev, in Proceedings of the 10th International Conference on the Simulation and Synthesis of Living Systems (ALifeX), Bloomington, Indiana, USA, edited by L. M. Rocha, L. S. Yaeger, M. A. Bedau, D. Floreano, R. L. Goldstone, and A. Vespignani (MIT Press, 2006) pp. 185–191.
- [57] M. Lungarella and O. Sporns, PLoS Computational Biology 2, e144+ (2006).
- [58] K. Nakajima, T. Li, R. Kang, E. Guglielmino, D. G. Caldwell, and R. Pfeifer, in 2012 IEEE International Conference on Robotics and Biomimetics (ROBIO) (IEEE, 2012) pp. 1273–1280.
- [59] K. Nakajima and T. Haruna, The European Physical Journal Special Topics 222, 437 (2013).
- [60] P. L. Williams and R. D. Beer, in From Animals to Animals 11, Lecture Notes in Computer Science, Vol. 6226, edited by S. Doncieux, B. Girard, A. Guillot, J. Hallam, J.-A. Meyer, and J.-B. Mouret (Springer Berlin / Heidelberg, Berlin, Heidelberg, 2010) Chap. 4, pp. 38–49.
- [61] O. Obst, J. Boedecker, B. Schmidt, and M. Asada, "On active information storage in input-driven systems," (2013), arXiv:1303.5526, arXiv:1303.5526.
- [62] J. Boedecker, O. Obst, J. T. Lizier, Mayer, and M. Asada, Theory in Biosciences, Theory in Biosciences 131, 205 (2012).
- [63] O. M. Cliff, J. T. Lizier, X. R. Wang, P. Wang, O. Obst, and M. Prokopenko, in RoboCup 2013: Robot World Cup XVII, Lecture Notes in Computer Science, Vol. 8371, edited by S. Behnke, M. Veloso, A. Visser, and R. Xiong (Springer, Berlin/Heidelberg, 2014) pp. 1–12.
- [64] S. I. Walker, L. Cisneros, and P. C. W. Davies, in Artificial Life 13 (MIT Press, 2012) pp. 283–290.
- [65] J. T. Lizier, M. Piraveenan, D. Pradhana, M. Prokopenko, and L. S. Yaeger, in *Proceedings of the European Conference on Artificial Life (ECAL)*, Lecture Notes in Computer Science, Vol. 5777, edited by G. Kampis, I. Karsai, and E. Szathmáry (Springer, Berlin / Heidelberg, 2011) Chap. 18, pp. 140–147.

- [66] M. Prokopenko, V. Gerasimov, and I. Tanev, in From Animals to Animats 9: Proceedings of the Ninth International Conference on the Simulation of Adaptive Behavior (SAB'06), Lecture Notes in Computer Science, Vol. 4095, edited by S. Nolfi, G. Baldassarre, R. Calabretta, J. C. T. Hallam, D. Marocco, J.-A. Meyer, O. Miglino, and D. Parisi (Springer, Berlin Heidelberg, 2006) pp. 558–569.
- [67] J. T. Lizier, M. Prokopenko, I. Tanev, and A. Y. Zomaya, in Proceedings of the Eleventh International Conference on the Simulation and Synthesis of Living Systems (ALife XI), Winchester, UK, edited by S. Bullock, J. Noble, R. Watson, and M. A. Bedau (MIT Press, Cambridge, MA, 2008) pp. 366–373.
- [68] A. S. Klyubin, D. Polani, and C. L. Nehaniv, PLoS ONE 3 (2008).
- [69] N. Ay, N. Bertschinger, R. Der, F. Güttler, and E. Olbrich, European Physical Journal B 63, 329 (2008).
- [70] S. Dasgupta, F. Wörgötter, and P. Manoonpong, Evolving Systems 4, 235 (2013).
- [71] O. Obst, J. Boedecker, and M. Asada, in Neural Information Processing. Models and Applications, Lecture Notes in Computer Science, Vol. 6444, edited by K. Wong, B. Mendis, and A. Bouzerdoum (Springer, Berlin/Heidelberg, 2010) Chap. 24, pp. 193–200.
- [72] M. Prokopenko, HFSP Journal 3, 287 (2009).
- [73] J. T. Lizier, in *Directed Information Measures in Neuroscience*, Understanding Complex Systems, edited by M. Wibral, R. Vicente, and J. T. Lizier (Springer, Berlin/Heidelberg, 2014) pp. 161–193.
- [74] R. B. Ash, *Information Theory* (Dover Publications Inc., New York, 1965).
- [75] R. M. Fano, Transmission of information: a statistical theory of communications (M.I.T. Press, Cambridge, MA, USA, 1961).
- [76] C. R. Shalizi, Causal Architecture, Complexity and Self-Organization in Time Series and Cellular Automata, Ph.D. thesis, University of Wisconsin-Madison (2001).
- [77] C. R. Shalizi, R. Haslinger, J.-B. Rouquier, K. L. Klinkner, and C. Moore, Physical Review E 73, 036104 (2006).
- [78] T. Helvik, K. Lindgren, and M. G. Nordahl, in Proceedings of the International Conference on Cellular Automata for Research and Industry, Amsterdam, Lecture Notes in Computer Science, Vol. 3305, edited by P. M. A. Sloot, B. Chopard, and A. G. Hoekstra (Springer, Berlin/Heidelberg, 2004) pp. 121–130.
- [79] J. T. Lizier, M. Prokopenko, and A. Y. Zomaya, in Proceedings of the 9th European Conference on Artificial Life (ECAL 2007), Lecture Notes in Computer Science, Vol. 4648, edited by Almeida, L. M. Rocha, E. Costa, I. Harvey, and A. Coutinho (Springer, Berlin / Heidelberg, 2007) Chap. 90, pp. 895–904.
- [80] F. Takens, in Dynamical Systems and Turbulence, Warwick 1980, Lecture Notes in Mathematics, Vol. 898, edited by D. Rand and L.-S. Young (Springer, Berlin / Heidelberg, 1981) Chap. 21, pp. 366–381.
- [81] P. Grassberger, International Journal of Theoretical Physics 25, 907 (1986).
- [82] P. L. Williams and R. D. Beer, (2011), arXiv:1102.1507, arXiv:1102.1507.
- [83] L. Barnett and T. Bossomaier, Physical Review Letters 109, 138105+ (2012).
- [84] M. Lindner, R. Vicente, V. Priesemann, and M. Wibral, BMC Neuroscience 12, 119+ (2011).
- [85] L. Barnett, A. B. Barrett, and A. K. Seth, Physical Review Letters 103, 238701+ (2009).
- [86] M. Wibral, N. Pampu, V. Priesemann, F. Siebenhühner, H. Seiwert, M. Lindner, J. T. Lizier, and R. Vicente, PLoS ONE 8, e55809+ (2013).
- [87] M. Chávez, J. Martinerie, and M. Le Van Quyen, Journal of Neuroscience Methods 124, 113 (2003).
- [88] P. F. Verdes, Physical Review E **72**, 026222+ (2005).
- [89] R. Vicente and M. Wibral, in *Directed Information Measures in Neuroscience*, Understanding Complex Systems, edited by M. Wibral, R. Vicente, and J. T. Lizier (Springer, Berlin/Heidelberg, 2014) pp. 37–58.
- [90] L. Paninski, Neural Computation 15, 1191 (2003).
- [91] J. A. Bonachela, H. Hinrichsen, and M. A. Muñoz, Journal of Physics A: Mathematical and Theoretical 41, 202001+ (2008).
- [92] A. Kaiser and T. Schreiber, Physica D 166, 43 (2002).
- [93] H. Kantz and T. Schreiber, Nonlinear Time Series Analysis (Cambridge University Press, Cambridge, MA, 1997).
- [94] A. Kraskov, H. Stögbauer, and P. Grassberger, Physical Review E 69, 066138+ (2004).
- [95] L. Kozachenko and N. Leonenko, Problems of Information Transmission 23, 9 (1987).
- [96] S. Frenzel and B. Pompe, Physical Review Letters 99, 204101+ (2007).
- [97] G. Gomez-Herrero, W. Wu, K. Rutanen, M. C. Soriano, G. Pipa, and R. Vicente, (2010), arXiv:1008.0539, arXiv:1008.0539.
- [98] C. Bandt and B. Pompe, Physical Review Letters 88, 174102+ (2002).
- [99] M. Staniek and K. Lehnertz, Physical Review Letters 100, 158101+ (2008).
- [100] R. Oostenveld, P. Fries, E. Maris, and J.-M. Schoffelen, Computational Intelligence and Neuroscience 2011, 156869+ (2011).
- [101] M. Wibral, B. Rahm, M. Rieder, M. Lindner, R. Vicente, and J. Kaiser, Progress in Biophysics and Molecular Biology 105, 80 (2011).
- [102] P. Wollstadt, M. Martínez-Zarzuela, R. Vicente, F. J. Díaz-Pernas, and M. Wibral, PLoS ONE 9, e102833+ (2014).
- [103] A. Montalto, L. Faes, and D. Marinazzo, PLoS ONE 9, e109462+ (2014).
- [104] A. Montalto, L. Faes, and D. Marinazzo, in 8th Conference of the European Study Group on Cardiovascular Oscillations (ESGCO) (IEEE, 2014) pp. 59–60.
- [105] A. Montalto, "MuTE toolbox to evaluate multivariate transfer entropy," figshare (2014), retrieved Sep 10, 2014; http://dx.doi.org/10.6084/m9.figshare.1005245.
- [106] S. Astakhov, P. Grassberger, A. Kraskov, and H. Stögbauer, "Mutual information least-dependent component analysis

- (MILCA)," (2013), Software, http://www.ucl.ac.uk/ion/departments/sobell/Research/RLemon/MILCA/MILCA.
- [107] H. Stögbauer, A. Kraskov, S. Astakhov, and P. Grassberger, Physical Review E 70, 066123+ (2004).
- [108] K. Rutanen, "Tim 1.2.0," (2011), Software, http://www.cs.tut.fi/~timhome/tim-1.2.0/tim.htm.
- [109] M. Nilsson and W. B. Kleijn, IEEE Transactions on Information Theory 53, 2330 (2007).
- [110] D. Stowell and M. D. Plumbley, IEEE Signal Processing Letters 16, 537 (2009).
- [111] L. Barnett and A. K. Seth, Journal of Neuroscience Methods 223, 50 (2014).
- [112] "Computer Language Benchmarks Game," (2014), accessed July 25, 2014; http://benchmarksgame.alioth.debian.org/u64q/java.php.
- [113] J. Orlandi, M. Saeed, and I. Guyon, "Chalearn connectomics challenge sample code," (2014), Software, http://connectomics.chalearn.org.
- [114] D. R. Rigney, A. L. Goldberger, W. Ocasio, Y. Ichimaru, G. B. Moody, and R. Mark, in *Time Series Prediction: Forecasting the Future and Understanding the Past*, edited by A. S. Weigend and N. A. Gershenfeld (Addison-Wesley, Reading, MA, 1993) pp. 105–129.
- [115] J. T. Lizier and J. R. Mahoney, Entropy 15, 177 (2013).
- [116] B. Pompe and J. Runge, Physical Review E 83, 051122+ (2011).
- [117] X. R. Wang, J. T. Lizier, T. Nowotny, A. Z. Berna, M. Prokopenko, and S. C. Trowell, PLoS ONE 9, e89840+ (2014).
- [118] J. T. Lizier and B. Flecker, "Java Partial Information Decomposition toolkit," (2012), http://github.com/jlizier/jpid.
- [119] J. T. Lizier, B. Flecker, and P. L. Williams, in *Proceedings of the 2013 IEEE Symposium on Artificial Life (ALIFE)* (IEEE, 2013) pp. 43–51, arXiv:1303.3440.
- [120] P. L. Williams and R. D. Beer, (2010), arXiv:1004.2515, arXiv:1004.2515.
- [121] M. Harder, C. Salge, and D. Polani, Physical Review E 87, 012130+ (2013).
- [122] V. Griffith and C. Koch, in Guided Self-Organization: Inception, Emergence, Complexity and Computation, Vol. 9, edited by M. Prokopenko (Springer, Berlin/Heidelberg, 2014) pp. 159–190, arXiv:1205.4265.
- [123] N. Bertschinger, J. Rauh, E. Olbrich, and J. Jost, in Proceedings of the European Conference on Complex Systems 2012, Springer Proceedings in Complexity, edited by T. Gilbert, M. Kirkilionis, and G. Nicolis (Springer, Switzerland, 2013) pp. 251–269, arXiv:1210.5902.
- [124] J. P. Crutchfield and K. Young, Physical Review Letters 63, 105 (1989).
- [125] J. T. Lizier and M. Prokopenko, European Physical Journal B 73, 605 (2010).
- [126] N. Ay and D. Polani, Advances in Complex Systems 11, 17 (2008).
- [127] D. Chicharro and A. Ledberg, PLoS ONE 7, e32466+ (2012).
- [128] M. Prokopenko, J. T. Lizier, and D. C. Price, Entropy 15, 524 (2013).
- [129] M. Prokopenko and J. T. Lizier, Scientific Reports 4, 5394+ (2014).
- [130] L. Faes, G. Nollo, and A. Porta, Computers in Biology and Medicine 42, 290 (2012).
- [131] C. D. Manning and H. Schütze, Foundations of Statistical Natural Language Processing (The MIT Press, Cambridge, MA, USA, 1999).
- [132] J. Dasan, T. R. Ramamohan, A. Singh, and P. R. Nott, Physical Review E 66, 021409 (2002).
- [133] M. R. DeWeese and M. Meister, Network: Computation in Neural Systems 10, 325 (1999).
- [134] J. Geweke, Journal of the American Statistical Association 77, 304 (1982).
- [135] D. R. Brillinger, Brazilian Journal of Probability and Statistics 18, 163 (2004).
- [136] P. E. Cheng, J. W. Liou, M. Liou, and J. A. D. Aston, Journal of Data Science 4, 387 (2006).
- [137] L. Barnett, (2013), Personal Communication.
- [138] L. Barnett, C. L. Buckley, and S. Bullock, Physical Review E 79, 051914+ (2009).
- [139] P. Grassberger, Physics Letters A 128, 369 (1988).
- [140] M. Lungarella, T. Pegors, D. Bulwinkle, and O. Sporns, Neuroinformatics 3, 243 (2005).
- [141] K. Marton and P. C. Shields, The Annals of Probability 22, 960 (1994).
- [142] A. Kraskov, Synchronization and Interdependence Measures and their Applications to the Electroencephalogram of Epilepsy Patients and Clustering of Data, Publication Series of the John von Neumann Institute for Computing, Vol. 24 (John von Neumann Institute for Computing, Jülich, Germany, 2004).
- [143] J. Lizier, J. Heinzle, C. Soon, J. D. Haynes, and M. Prokopenko, BMC Neuroscience 12, P261+ (2011).

Appendix A: Information-theoretic measures

In this section, we give an overview of the information-theoretic measures which are implemented in JIDT. We begin by describing basic information-theoretic measures such as entropy and mutual information in Section A 1, then go on to describe in Section A 2 the more contemporary measures which are being used to quantify the information dynamics of distributed computation. The latter are the real focus of the toolkit. We also describe in Section A 3 how one can measure local or pointwise information-theoretic measures (to assign information values to specific observations or outcomes of variables and their interactions), the extension of the measures to continuous variables in Section A 4, and in Section A 5 how one can evaluate the statistical significance of the interaction between variables. All features discussed are available in JIDT unless otherwise noted.

1. Basic information-theoretic measures

We first outline basic information-theoretic measures [2, 3] implemented in JIDT.

The fundamental quantity of information theory is the **Shannon entropy**, which represents the expected or average uncertainty associated with any measurement x of a random variable X:¹²

$$H(X) = -\sum_{x \in \alpha_x} p(x) \log_2 p(x). \tag{A1}$$

with a probabilities distribution function p defined over the alphabet α_x of possible outcomes for x (where $\alpha_x = \{0, \ldots, M_X - 1\}$ without loss of generality for some M_X discrete symbols). Note that unless otherwise stated, logarithms are taken by convention in base 2, giving units in bits.

The Shannon entropy was originally derived following an axiomatic approach, being derived as the unique formulation (up to the base of the logarithm) satisfying a certain set of properties or axioms (see Shannon [1] for further details). The uncertainty H(X) associated with a measurement of X is equal to the expected information required to predict it (see self-information below). H(X) for a measurement x of X can also be interpreted as the minimal expected or average number of bits required to encode or describe its value without losing information [2, 3].

The **joint entropy** of two random variables X and Y is a generalization to quantify the uncertainty of their joint distribution:

$$H(X,Y) = -\sum_{x \in \alpha_x} \sum_{y \in \alpha_y} p(x,y) \log_2 p(x,y). \tag{A2}$$

We can of course write the above equation for multivariate $\mathbf{Z} = \{X, Y\}$, and then generalise to $H(\mathbf{X})$ for $\mathbf{X} = \{X_1, X_2, \dots, X_G\}$. Such expressions for entropies of multivariates allows us to expand *all* of the following quantities for multivariate \mathbf{X} , \mathbf{Y} etc.

The **conditional entropy** of X given Y is the expected uncertainty that remains about x when y is known:

$$H(X \mid Y) = -\sum_{x \in \alpha_x} \sum_{y \in \alpha_y} p(x, y) \log_2 p(x \mid y). \tag{A3}$$

The conditional entropy for a measurement x of X can be interpreted as the minimal expected number of bits required to encode or describe its value without losing information, given that the receiver of the encoding already knows the value y of Y. The previous quantities are related by the following *chain rule*:

$$H(X,Y) = H(X) + H(Y \mid X). \tag{A4}$$

The **mutual information** (MI) between X and Y measures the expected reduction in uncertainty about x that results from learning the value of y, or vice versa:

$$I(X;Y) = \sum_{x \in \alpha_x} \sum_{y \in \alpha_y} p(x,y) \log_2 \frac{p(x \mid y)}{p(x)}$$
(A5)

$$= H(X) - H(X \mid Y). \tag{A6}$$

The MI is symmetric in the variables X and Y. The mutual information for measurements x and y of X and Y can be interpreted as the expected number of bits saved in encoding or describing x given that the receiver of the encoding already knows the value of y, in comparison to the encoding of x without the knowledge of y. These descriptions of x with and without the value of y are both minimal without losing information. Note that one can compute the self-information I(X;X) = H(X). Finally, one may define a generalization of the MI to a set of more than two variables $\mathbf{X} = \{X_1, X_2, \ldots, X_G\}$, known as the **multi-information** or **integration** [7]:

$$I(\mathbf{X}) = I(X_1; X_2; \dots; X_G)$$

$$= \left(\sum_{g=1}^G H(X_g)\right) - H(X_1, X_2, \dots, X_G). \tag{A7}$$

¹² Notation for all quantities is summarised in Table I.

Equivalently we can split the set into two parts, $\mathbf{X} = \{\mathbf{Y}, \mathbf{Z}\}$, and express this quantity iteratively in terms of the multi-information of its components individually and the mutual information between those components:

$$I(\mathbf{X}) = I(\mathbf{Y}) + I(\mathbf{Z}) + I(\mathbf{Y}; \mathbf{Z}). \tag{A8}$$

The **conditional mutual information** between X and Y given Z is the mutual information between X and Y when Z is known:

$$I(X;Y \mid Z) = \sum_{x \in \alpha_x} \sum_{y \in \alpha_y} \sum_{z \in \alpha_z} p(x,y,z) \log_2 \frac{p(x \mid y,z)}{p(x \mid z)}$$
(A9)

$$= \sum_{x \in \alpha_x} \sum_{y \in \alpha_y} \sum_{z \in \alpha_z} p(x, y, z) \log_2 \frac{p(x, y, z)p(z)}{p(x, z)p(y, z)}$$
(A10)

$$= H(X \mid Z) - H(X \mid Y, Z). \tag{A11}$$

Note that a conditional MI $I(X; Y \mid Z)$ may be either larger or smaller than the related unconditioned MI I(X; Y) [3]. Such conditioning removes redundant information in Y and Z about X, but adds synergistic information which can only be decoded with knowledge of both Y and Z (see further description regarding "partial information decomposition", which refers to attempts to tease these components apart, by: [119–123]).

One can consider the MI from two variables Y_1, Y_2 jointly to another variable $X, I(X; Y_1, Y_2)$, and using Eq. (A4), Eq. (A6) and Eq. (A11) decompose this into the information carried by the first variable plus that carried by the second conditioned on the first:

$$I(X; Y_1, Y_2) = I(X; Y_1) + I(X; Y_2 \mid Y_1). \tag{A12}$$

Of course, this $chain\ rule$ generalises to multivariate ${\bf Y}$ of dimension greater than two.

2. Measures of information dynamics

Next, we build on the basic measures of information theory to present measures of the dynamics of information processing. We focus on measures of information in *time-series processes* X of the random variables $\{\ldots X_{n-1}, X_n, X_{n+1} \ldots\}$ with process realisations $\{\ldots x_{n-1}, x_n, x_{n+1} \ldots\}$ for countable time indices n.

We briefly review the framework for information dynamics which was recently introduced by Lizier et al. [21, 23, 45, 46, 79] and Lizier [15, 73]. This framework considers how the information in variable X_{n+1} is related to previous variables, e.g. X_n , of the process or other processes, addressing the fundamental question: "where does the information in a random variable X_{n+1} in a time series come from?". As indicated in Fig. 1, this question is addressed in terms of information from the past of process X (i.e. the information storage), information contributed from other source processes Y (i.e. the information transfer), and how these sources combine (information modification). The goal is to decompose the information in the next observation of X, X_{n+1} , in terms of these information sources.

The **entropy rate** is defined as [2]:

$$H'_{\mu X} = \lim_{n \to \infty} \frac{1}{n} H(X_1, X_2, \dots, X_n)$$
 (A13)

$$= \lim_{n \to \infty} \frac{1}{n} H(\mathbf{X}_n^{(n)}), \tag{A14}$$

(where the limit exists) where we have used $\mathbf{X}_n^{(k)} = \{X_{n-k+1}, \dots, X_{n-1}, X_n\}$ to denote the k consecutive variables of X up to and including time step n, which has realizations $\mathbf{x}_n^{(k)} = \{x_{n-k+1}, \dots, x_{n-1}, x_n\}$. This quantity describes the limiting rate at which the entropy of n consecutive measurements of X grow with n. A related definition for a **(conditional) entropy rate** is given by:¹³

$$H_{\mu X} = \lim_{n \to \infty} H(X_n \mid X_1, X_2, \dots, X_{n-1})$$
(A15)

$$= \lim_{n \to \infty} H(X_n \mid \mathbf{X}_{n-1}^{(n-1)}). \tag{A16}$$

¹³ Note that we have reversed the use of the primes in the notation from Cover and Thomas [2], in line with Crutchfield and Feldman [25].

For stationary processes X, the limits for the two quantities $H'_{\mu X}$ and $H_{\mu X}$ exist (i.e. the expected entropy rate converges) and are equal [2].

For our purposes in considering information dynamics, we are interested in the conditional formulation $H_{\mu X}$, since it explicitly describes how one random variable X_n is related to the previous instances $\mathbf{X}_{n-1}^{(n-1)}$. For practical usage, we are particularly interested in estimation of $H_{\mu X}$ with finite-lengths k, and in estimating it regarding the information at different time indices n. That is to say, we use the notation $H_{\mu X_{n+1}}(k)$ to describe finite-k estimates of the conditional entropy rate in X_{n+1} given $\mathbf{X}_n^{(k)}$:

$$H_{\mu X_{n+1}}(k) = H(X_{n+1} \mid \mathbf{X}_n^{(k)}).$$
 (A17)

Assuming stationarity we define:

$$H_{\mu X}(k) = H_{\mu X_{n+1}}(k). \tag{A18}$$

for any n, and of course letting k = n and joining Eq. (A16) and Eq. (A17) we have $\lim_{n\to\infty} H_{\mu X_{n+1}}(k) = H_{\mu X}$. Next, the **effective measure complexity** [81] or **excess entropy** [25] quantifies the total amount of structure or memory in the process X, and is computed in terms of the slowness of the approach of the conditional entropy rate estimates to their limiting value:

$$E_X = \sum_{k=0}^{\infty} (H_{\mu X}(k) - H_{\mu X}). \tag{A19}$$

When the process X is stationary we may represent the excess entropy as the mutual information between the semi-infinite past and semi-infinite future of the process:

$$E_X = \lim_{k \to \infty} E_X(k),\tag{A20}$$

$$E_X(k) = I(\mathbf{X}_n^{(k)}; \mathbf{X}_{n+1}^{(k^+)}),$$
 (A21)

where $\mathbf{X}_{n+1}^{(k^+)}$ refers to the next k values $\{X_{n+1}, X_{n+2}, \dots, X_{n+k}\}$ with realizations $\mathbf{x}_{n+1}^{(k^+)} = \{x_{n+1}, x_{n+2}, \dots, x_{n+k}\}$, and $E_X(k)$ are finite-k estimates of E_X . This formulation is known as the **predictive information** [24], as it highlights that the excess entropy captures the information in a system's past which can also be found in its future. It is the most appropriate formulation for our purposes, since it provides a clear interpretation as information storage. That is, the excess entropy can be viewed in this formulation as measuring information from the past of the process that is stored – potentially in a distributed fashion in external variables – and is used at some point in the future of the process [23]. This contrasts with the statistical complexity [76, 124], an upper bound to the excess entropy, which measures all information which is relevant to the prediction of the future of the process states; i.e. the stored information which may be used in the future [23].

In contrast again, the **active information storage** (AIS) was introduced by Lizier *et al.* [23] to measure how much of the information from the past of the process X is observed to be *in use* in computing its *next observation*. This measure of information storage more directly addresses our key question of determining the sources of the information in the next observation X_{n+1} . The active information storage is the expected mutual information between realizations $\mathbf{x}_n^{(k)}$ of the past state $\mathbf{X}_n^{(k)}$ (as $k \to \infty$) and the corresponding realizations x_{n+1} of the next value X_{n+1} of process X:

$$A_X = \lim_{k \to \infty} A_X(k), \tag{A22}$$

$$A_X(k) = I(\mathbf{X}_n^{(k)}; X_{n+1}). \tag{A23}$$

We note that $\mathbf{x}_n^{(k)}$ are Takens' embedding vectors [80] with embedding dimension k, which capture the underlying state of the process X for Markov processes of order k.¹⁴ As such, one needs to at least take k at the Markovian order of X in order to capture all relevant information in the past of X, otherwise (for non-Markovian processes) the limit $k \to \infty$ is theoretically required in general [23]. We also note that since:

$$A_X = H(X) - H_{\mu X},\tag{A24}$$

¹⁴ We can use an embedding delay τ to give $\mathbf{x}_n^{(k)} = \{x_{n-(k-1)\tau}, \dots, x_{n-\tau}, x_n\}$, where this helps to better empirically capture the state from a finite sample size. Non-uniform embeddings (i.e. with irregular delays) may also be useful [32] (not implemented in JIDT at this stage).

then the limit in Eq. (A22) exists for stationary processes (i.e. A(X) converges with $k \to \infty$) [23].

Arguably the most important measure in this toolkit is the **transfer entropy** (TE) from Schreiber [22]. TE captures the concept of information transfer, as the amount of information that a source process provides about a destination (or target) process' next state in the context of the destination's past. Quantitatively, this is the expected mutual information from realizations $\mathbf{y}_n^{(l)}$ of the state $\mathbf{Y}_n^{(l)}$ of a source process Y to the corresponding realizations x_{n+1} of the next value X_{n+1} of the destination process X, conditioned on realizations $\mathbf{x}_n^{(k)}$ of its previous state $\mathbf{X}_n^{(k)}$:

$$T_{Y\to X}(l) = \lim_{k\to\infty} T_{Y\to X}(k,l),\tag{A25}$$

$$T_{Y \to X}(k, l) = I(\mathbf{Y}_n^{(l)}; X_{n+1} \mid \mathbf{X}_n^{(k)}).$$
 (A26)

TE has become a very popular tool in complex systems in general, e.g. [45, 51, 57, 62, 71, 82, 83], and in computational neuroscience in particular, e.g. [31, 33, 34, 37, 84]. For multivariate Gaussians, the TE is equivalent (up to a factor of 2) to the **Granger causality** [85].

There are a number of important considerations regarding the use of this measure (see further discussion by Lizier et al. [45]; Lizier [73]; Wibral et al. [28, 29]; and Vicente and Wibral [89]). First, for the embedding vectors $\mathbf{x}_n^{(k)}$ one needs to at least take k larger than the Markovian order of X in order to eliminate any AIS from being redundantly measured in the TE.¹⁵ Then, one may need to extend k to capture synergies generated in x_{n+1} between the source $\mathbf{y}_n^{(l)}$ and earlier values in X. For non-Markovian processes X (or non-Markovian processes when considered jointly with the source), one should theoretically take the limit as $k \to \infty$ [45]. Setting k in this manner gives the perspective to separate information storage and transfer in the distributed computation in process X, and allows one to interpret the transfer entropy as properly representing information transfer [45, 125].

Also, note that the transfer entropy can be defined for an arbitrary source-destination delay u [86]:

$$T_{Y \to X}(k, l, u) = I(\mathbf{Y}_{n+1-u}^{(l)}; X_{n+1} \mid \mathbf{X}_{n}^{(k)}),$$
 (A27)

and indeed that this should be done for the appropriate causal delay u > 0. For ease of presentation here, we describe the measures for u = 1 only, though all are straightforward to generalise and are implemented with generic u in JIDT.

While the simple setting l=1 is often used, this is only completely appropriate where y_n is directly causal to x_{n+1} and where it is the only direct causal source in Y [45, 125] (e.g. in cellular automata). In general circumstances, one should use an embedded source $state \mathbf{y}_n^{(l)}$ (with l > 1), in particular where the observations y mask a hidden Markov process that is causal to X (e.g. in brain imaging data), or where multiple past values of Y in addition to y_n are causal to x_{n+1} .

Finally, for proper interpretation as information transfer, Y is constrained among the causal information contributors to X [125]. With that said, the concepts of information transfer and causality are complementary but distinct, and TE should not be thought of as measuring causal effect [125–127]. Prokopenko *et al.* [128] and Prokopenko and Lizier [129] have also provided a thermodynamic interpretation of transfer entropy, as being proportional to external entropy production, possibly due to irreversibility.

Now, the transfer entropy may also be conditioned on other possible sources Z to account for their effects on the destination. The **conditional transfer entropy**¹⁶ was introduced for this purpose [45, 46]:

$$T_{Y \to X|Z}(l) = \lim_{k \to \infty} T_{Y \to X|Z}(k, l), \tag{A28}$$

$$T_{Y \to X|Z}(k,l) = I(\mathbf{Y}_n^{(l)}; X_{n+1} \mid \mathbf{X}_n^{(k)}, Z_n),$$
 (A29)

Note that Z_n may represent an embedded state of another variable, or be explicitly multivariate. Also, for simplicity Eq. (A29) does not explicitly show arbitrary delays in the style of Eq. (A27) for source-destination and conditional-destination relationships, though these may naturally be defined and are implemented in JIDT. Transfer entropies conditioned on other variables have been used in several biophysical and neuroscience applications, e.g. [31, 32, 36, 130]. We typically describe TE measurements which are not conditioned on any other variables (as in Eq. (A25)) as **pairwise** or **apparent transfer entropy**, and measurements conditioned on all other causal contributors to X_{n+1} as **complete transfer entropy** [45]. Further, one can consider multivariate sources \mathbf{Y} , in which case we refer to the measure $T_{\mathbf{Y} \to X}(k, l)$ as a **collective transfer entropy** [46].

¹⁵ The destination's embedding dimension should be increased before that of the source, for this same reason.

¹⁶ This is sometimes known as "multivariate" TE, though this term can be confused with TE applied to multivariate source and destination variables (i.e. the collective TE).

Finally, while how to measure information modification remains an open problem (see Lizier et al. [119]), JIDT contains an implementation of an early attempt at capturing this concept in the separable information [46]:

$$S_X = \lim_{k \to \infty} S_X(k),\tag{A30}$$

$$S_X = \lim_{k \to \infty} S_X(k),$$

$$S_X(k) = A_X(k) + \sum_{Y \in \mathbf{V}_X \setminus X} T_{Y \to X}(k, l_Y).$$
(A30)

Here, V_X represents the set of causal information sources V_X to X, while l_Y is the embedding dimension for source

Local information-theoretic measures

Local information-theoretic measures (also known as pointwise information-theoretic measures) characterise the information attributed with specific measurements x, y and z of variables X, Y and Z [73], rather than the traditional expected or average information measures associated with these variables introduced in Section A1 and Section A 2. Although they are deeply ingrained in the fabric of information theory, and heavily used in some areas (e.g. in natural language processing [131]), until recently [23, 45, 46, 76–79] local information-theoretic measures were rarely applied to complex systems.

That these local measures are now being applied to complex systems is important, because they provide a direct, model-free, mechanism to analyse the *dynamics* of how information processing unfolds in time. In other words: traditional (expected) information-theoretic measures would return one value to characterise, for example, the transfer entropy between Y and X. Local transfer entropy on the other hand, returns a time-series of values to characterise the information transfer from Y to X as a function of time, so as to directly reveal the dynamics of their interaction. Indeed, it is well-known that local values (within a global average) provide important insights into the dynamics of nonlinear systems [132].

A more complete description of local information-theoretic measurements is provided by Lizier [73]. Here we provide a brief overview of the local values of the measures previously introduced.

The most illustrative local measure is of course the local entropy or Shannon information content. The Shannon information content of an outcome x of measurement of the variable X is [3]:

$$h(x) = -\log_2 p(x). \tag{A32}$$

Note that by convention we use lower-case symbols to denote local information-theoretic measures. The Shannon information content was shown to be the unique formulation for a local entropy (up to the base of the logarithm) satisfying required properties corresponding to those of the expected Shannon entropy (see Ash [74] for details). Now, the quantity h(x) is simply the information content attributed to the specific symbol x, or the information required to predict or uniquely specify that specific value. Less probable outcomes x have higher information content than more probable outcomes, and we have $h(x) \geq 0$. The Shannon information content of a given symbol x is the code-length for that symbol in an optimal encoding scheme for the measurements X, i.e. one that produces the minimal expected code length.

We can form all traditional information-theoretic measures as the average or expectation value of their corresponding local measure, e.g.:

$$H(X) = \sum_{x \in \alpha_x} p(x)h(x), \tag{A33}$$

$$= \langle h(x) \rangle. \tag{A34}$$

While the above represents this as an expectation over the relevant ensemble, we can write the same average over all of the N samples x_n (with each sample given an index n) used to generate the probability distribution function (PDF) p(x) [45, 73], e.g.:

$$H(X) = \frac{1}{N} \sum_{n=1}^{N} h(x_n), \tag{A35}$$

$$= \langle h(x_n) \rangle_n \,. \tag{A36}$$

Next, we have the conditional Shannon information content (or local conditional entropy) [3]:

$$h(x \mid y) = -\log_2 p(x \mid y),\tag{A37}$$

$$h(x,y) = -\log_2 p(x,y),$$
 (A38)

$$= h(y) + h(x \mid y), \tag{A39}$$

$$H(X \mid Y) = \langle h(x \mid y) \rangle. \tag{A40}$$

As above, local quantities satisfy corresponding chain rules to those of their expected quantities.

The **local mutual information** is defined (uniquely, see Fano [75, ch. 2]) as "the amount of information provided by the occurrence of the event represented by y_i about the occurrence of the event represented by x_i ", i.e.:

$$i(x;y) = \log_2 \frac{p(x \mid y)}{p(x)},\tag{A41}$$

$$= h(x) - h(x \mid y), \tag{A42}$$

$$I(X;Y) = \langle i(x;y) \rangle. \tag{A43}$$

i(x; y) is symmetric in x and y, as is the case for I(x; y). The local mutual information is the difference in code lengths between coding the value x in isolation (under the optimal encoding scheme for X), or coding the value x given y (under the optimal encoding scheme for X given Y). In other words, this quantity captures the coding "cost" for x in not being aware of the value y.

Of course this "cost" averages to be non-negative, however the local mutual information may be either positive or negative for a specific pair x, y. Positive values are fairly intuitive to understand: i(x;y) is positive where $p(x \mid y) > p(x)$, i.e. knowing the value of y increased our expectation of (or positively informed us about) the value of the measurement x. Negative values simply occur in Eq. (A41) where $p(x \mid y) < p(x)$. That is, knowing the value of y changed our belief p(x) about the probability of occurrence of the outcome x to a smaller value $p(x \mid y)$, and hence we considered it less likely that x would occur when knowing y than when not knowing y, in a case were x nevertheless occurred. Consider the following example from Lizier [73], of the probability that it will rain today, p(rain = 1), and the probability that it will rain given that the weather forecast said it would not, $p(\texttt{rain} = 1 \mid \texttt{rain_forecast} = 0)$. We could have $p(\texttt{rain} = 1 \mid \texttt{rain_forecast} = 0) < p(\texttt{rain} = 1)$, so we would have $i(\texttt{rain} = 1; \texttt{rain_forecast} = 0) < 0$, because we considered it less likely that rain would occur today when hearing the forecast than without the forecast, in a case where rain nevertheless occurred. Such negative values of MI are actually quite meaningful, and can be interpreted as there being negative information in the value of y about y. We could also interpret the value y as being misleading or misinformative about the value of y, because it lowered our expectation of observing y prior to that observation being made in this instance. In the above example, the weather forecast was misinformative about the rain today.

Note that the local mutual information i(x;y) measure above is distinct from partial localization expressions, i.e. the partial mutual information or specific information I(x;Y) [133], which consider information contained in specific values x of one variable X about the other (unknown) variable Y. While there are two valid approaches to measuring partial mutual information, as above there is only one valid approach for the fully local mutual information i(x;y) [75, ch. 2].

The local conditional mutual information is similarly defined by Fano [75, ch. 2]:

$$i(x; y \mid z) = \log_2 \frac{p(x \mid y, z)}{p(x \mid z)},$$
 (A44)

$$= h(x \mid z) - h(x \mid y, z), \tag{A45}$$

$$I(X;Y \mid Z) = \langle i(x;y \mid z) \rangle. \tag{A46}$$

 $I(X;Y\mid Z)$ is the difference in code lengths (or coding cost) between coding the value x given z (under the optimal encoding scheme for X given Z), or coding the value x given both y and z (under the optimal encoding scheme for X given Y and Z). As per I(X;Y), the local conditional MI is symmetric in x and y, and may take positive or negative values.

The **local multi-information** follows for the observations x_1, x_2, \ldots, x_G as:

$$i(x_1; x_2; \dots; x_G) = \left(\sum_{g=1}^G h(x_g)\right) - h(x_1, x_2, \dots, x_G).$$
 (A47)

Local measures of information dynamics are formed via the local definitions of the basic information-theoretic measures above. Here, the local measures pertain to realisations x_n , $\mathbf{x}_n^{(k)}$, $\mathbf{y}_n^{(l)}$, etc, of the processes at specific time

index n. The PDFs may be estimated either from multiple realisations of the process for time index n, or from multiple observations over time from one (or several) full time-series realisation(s) where the process is stationary (see comments by Lizier [73]).

We have the local entropy rate:¹⁷

$$h_{\mu X}(n+1,k) = h(x_{n+1} \mid \mathbf{x}_n^{(k)}), \tag{A48}$$

$$H_{\mu X}(k) = \langle h_{\mu X}(n, k) \rangle. \tag{A49}$$

Next, the local excess entropy is defined as (via the predictive information formulation from Eq. (A21)) [76]:

$$e_X(n+1,k) = i(\mathbf{x}_n^{(k)}; \mathbf{x}_{n+1}^{(k^+)}),$$
 (A50)

$$E_X(k) = \langle e_X(n,k) \rangle. \tag{A51}$$

We then have the local active information storage $a_X(n+1)$ [23]:

$$a_X(n+1,k) = i(\mathbf{x}_n^{(k)}; x_{n+1}),$$
 (A52)

$$A_X(k) = \langle a_X(n+1,k) \rangle. \tag{A53}$$

The local values of active information storage measure the dynamics of information storage at different time points within a system, revealing to us how the use of memory fluctuates during a process. As described for the local MI, $a_X(n+1,k)$ may be positive or negative, meaning the past history of the process can either positively inform us or actually *misinform* us about its next value [23]. Fig. 1 indicates a local active information storage measurement for time-series process X.

The local transfer entropy is [45] (with adjustment for source-destination lag u [86]):

$$t_{Y\to X}(n+1,k,l,u) = i(\mathbf{y}_{n+1-u}^{(l)}; x_{n+1} \mid \mathbf{x}_n^{(k)}), \tag{A54}$$

$$T_{Y \to X} k, l = \langle t_{Y \to X} (n+1, k, l) \rangle. \tag{A55}$$

These local information transfer values measure the dynamics of transfer in time between a given pair of time-series processes, revealing to us how information is transferred in time and space. Fig. 1 indicates a local transfer entropy measurement for a pair of processes $Y \to X$.

Finally, we have the **local conditional transfer entropy** [45, 46] (again dropping arbitrary lags and embedding of the conditional here for convenience):

$$t_{Y \to X|Z}(n+1, k, l) = i(\mathbf{y}_n^{(l)}; x_{n+1} \mid \mathbf{x}_n^{(k)}, z_n), \tag{A56}$$

$$T_{Y \to X|Z}(n+1,k,l) = \langle t_{Y \to X|Z}(n+1,k,l) \rangle. \tag{A57}$$

4. Differential entropy

Note that all of the information-theoretic measures above considered a discrete alphabet of symbols α_x for a given variable X. When X in fact is a continuous-valued variable, we shift to consider **differential entropy** measurements; see Cover and Thomas [2, ch. 9]. We briefly discuss differential entropy, since some of our estimators discussed in Section B evaluate these quantities for continuous-valued variables rather than strictly Shannon entropies.

The differential entropy of a continuous variable X with probability density function f(x) is defined as [2, ch. 9]:

$$H_D(X) = -\int_{S_X} f(x) \log f(x) dx, \tag{A58}$$

where S_X is the set where f(x) > 0. The differential entropy is strongly related to the Shannon entropy, but has important differences to what the Shannon entropy would return on discretizing the same variables. Primary amongst these differences is that $H_D(X)$ changes with scaling of the variable X, and that it can be negative.

¹⁷ For the local measures of information dynamics, while formal definitions may be provided by taking the limit as $k \to \infty$, we will state only the formulae for their finite-k estimates.

Joint and conditional $(H_D(X \mid Y))$ differential entropies may be evaluated from Eq. (A58) expressions using the same chain rules from the Shannon measures. Similarly, the differential mutual information may be defined as [2, ch. 9]:

$$I_D(X;Y) = H_D(X) - H_D(X \mid Y),$$
 (A59)

$$= \int_{S_X, S_Y} f(x, y) \log \frac{f(x, y)}{f(x) f(y)} dx dy.$$
 (A60)

Crucially, the properties of $I_D(X;Y)$ are the same as for discrete variables, and indeed $I_D(X;Y)$ is equal to the discrete MI $I(X^{\Delta};Y^{\Delta})$ for discretizations X^{Δ} and Y^{Δ} with bin size Δ , in the limit $\Delta \to 0$ [2, ch. 9]. Conditional MI and other derived measures (e.g. transfer entropy) follow.

5. Statistical significance testing

In theory, the MI between two unrelated variables Y and X is equal to 0. The same goes for the TE between two variables Y and X with no directed relationship, or the conditional MI between Y and X given Z where there is no conditional relationship. In practice, where the MI, conditional MI or TE are empirically measured from a finite number of samples N, a bias of a non-zero measurement is likely to result even where there is no such (directed) relationship. A common question is then whether a given empirical measurement is statistically different from 0, and therefore represents sufficient evidence for a (directed) relationship between the variables.

This question is addressed in the following manner [29, 33, 34, 83, 84, 87, 88]. We form a *null hypothesis* H_0 that there is no such relationship, and then make a test of statistical significance of evidence (our original measurement) in support of that hypothesis. To perform such a test, we need to know what the *distribution* for our measurement would look like if H_0 was true, and then evaluate a *p*-value for sampling our actual measurement from this distribution. If the test fails, we accept the alternate hypothesis that there is a (directed) relationship.

For example, for an MI measurement I(Y;X), we generate the distribution of *surrogate* measurements $I(Y^s;X)$ under the assumption of H_0 . Here, Y^s represents *surrogate* variables for Y generated under H_0 , which have the same statistical properties as Y, but any potential correlation with X is destroyed. Specifically, this means that $p(x \mid y)$ in Eq. (A6) is distributed as p(x) (with p(y) retained also).

In some situations, we can compute the distribution of $I(Y^s;X)$ analytically. For example, for linearly-coupled Gaussian multivariates \mathbf{X} and \mathbf{Y} , $I(\mathbf{Y}^s;\mathbf{X})$ measured in nats follows a chi-square distribution, specifically $\chi^2_{|\mathbf{X}||\mathbf{Y}|}/2N$ with $|\mathbf{X}||\mathbf{Y}|$ degrees of freedom, where $|\mathbf{X}|$ ($|\mathbf{Y}|$) is the number of Gaussian variables in vector \mathbf{X} (\mathbf{Y}) [134, 135]. Also, for discrete variables X and Y with alphabet sizes M_X and M_Y , $I(Y^s;X)$ measured in bits follows a chi-square distribution, specifically $\chi^2_{(M_X-1)(M_Y-1)}/(2N\log 2)$ [135, 136]. Note that these distributions are followed asymptotically with the number of samples N, and the approach is much slower for discrete variables with skewed distributions [137], which reduces the utility of this analytic result in practice. Barnett and Bossomaier [83] generalise these results to state that a model-based null distribution (in nats) will follow $\chi^2_d/2N$, where d is the "difference between the number of parameters" in a full model (capturing p(x|y) in Eq. (A6)) and a null model (capturing p(x) only).

Where no analytic distribution is known, the distribution of $I(Y^s; X)$ must be computed empirically. This is done by a resampling method (i.e. permutation or bootstrapping)¹⁹ [29, 33, 34, 84, 87, 88], creating a large number of surrogate time-series pairs $\{Y^s, X\}$ by shuffling (for permutations, or redrawing for bootstrapping) the samples of Y (so as to retain p(x) and p(y) but not $p(x \mid y)$), and computing a population of $I(Y^s; X)$ values.

Now, for a conditional MI, we generate the distribution of $I(Y^s; X \mid Z)$ under H_0 , which means that $p(x \mid y, z)$ in Eq. (A9) is distributed as $p(x \mid z)$ (with p(y) retained also).²⁰ The asymptotic distribution may be formed analytically for linearly-coupled Gaussian multivariates defined above [83, 134] (in nats) as $\chi^2_{|\mathbf{X}||\mathbf{Y}|}/2N$ with $|\mathbf{X}||\mathbf{Y}|$ degrees of freedom – interestingly, this does not depend on the Z variable. Similarly, for discrete variables the asymptotic distribution (in bits) is $\chi^2_{(M_X-1)(M_Y-1)M_Z}/(2N\log 2)$ [136]. Again, the distribution of $I(Y^s; X \mid Z)$ is otherwise computed by permutation (or bootstrapping), this time by creating surrogate time-series $\{Y^s, X, Z\}$ by shuffling (or redrawing) the samples of Y (retaining $p(x \mid z)$ and p(y) but not $p(x \mid y, z)$), and computing a population of $I(Y^s; X \mid Z)$ values.

¹⁸ See Section IV F for an investigation of this.

¹⁹ JIDT employs permutation tests for resampling.

²⁰ Clearly, this approach specifically makes a directional hypothesis test of Eq. (A9) rather than a non-directional test of Eq. (A10). Asymptotically these will be the same anyway (as is clear for the analytic cases discussed here). In practice, we favour this somewhat directional approach since in most cases we are indeed interested in the directional question of whether Y adds information to X in the context of Z.

Statistical significance testing for the transfer entropy can be handled as a special case of the conditional MI. For linear-coupled Gaussian multivariates \mathbf{X} and \mathbf{Y} , the null $T_{Y^s \to X}(k,l)$ (in nats) is asymptotically $\chi^2/2N$ distributed with $l|\mathbf{X}||\mathbf{Y}|$ degrees of freedom [83, 134, 137], while for discrete X and Y, $T_{Y^s \to X}(k,l)$ (in bits) is asymptotically $\chi^2/(2N\log 2)$ distributed with $(M_X-1)(M_Y^l-1)M_X^k$ degrees of freedom [83]. Again, the distribution of $T_{Y^s \to X}(k,l)$ is otherwise computed by permutation (or bootstrapping) [29, 33, 34, 84, 87, 88], under which surrogates must preserve $p(x_{n+1} \mid \mathbf{x}_n^{(k)})$ but not $p(x_{n+1} \mid \mathbf{x}_n^{(k)}, \mathbf{y}_n^{(l)})$. Directly shuffling the series Y to create the Y^s is not a valid approach, since it destroys $\mathbf{y}_n^{(l)}$ vectors (unless l=1). Valid approaches include: shuffling (or redrawing) the $\mathbf{y}_n^{(l)}$ amongst the set of $\{x_{n+1}, \mathbf{x}_n^{(k)}, \mathbf{y}_n^{(l)}\}$ tuples;²¹ rotating the Y time-series (where we have stationarity); or swapping sample time series Y_i between different trials i in an ensemble approach [29, 34, 84, 102]. Conditional TE may be handled similarly as a special case of a conditional MI.

Finally, we note that such assessment of statistical significance is often used in the application of effective network inference from multivariate time-series data; e.g. [29, 33, 34, 84]. In this and other situations where multiple hypothesis tests are considered together, one should correct for multiple comparisons using family-wise error rates (e.g. Bonferroni correction) or false discovery rates.

Appendix B: Estimation techniques

While the mathematical formulation of the quantities in Section A are relatively straightforward, empirically estimating them in practice from a finite number N of samples of time-series data can be a complex process, and is dependent on the type of data you have and its properties. Estimators are typically subject to bias and variance due to finite sample size.

In this section, we introduce the various types of estimators which are included in JIDT. Such estimators are discussed in some depth by Vicente and Wibral [89], for the transfer entropy in particular. Unless otherwise noted, all quoted features and time-complexities are as implemented in JIDT.

1. Discrete-valued variables

For discrete variables X, Y, Z etc, the definitions in Section A may be used directly, by counting the matching configurations in the available data to obtain the relevant plug-in probability estimates (e.g. $\hat{p}(x \mid y)$ and $\hat{p}(x)$ for MI). This approach may be taken for both local and average measures. These estimators are simple and fast, being implemented in O(N) time even for measures such as transfer entropy which require embedded past vectors (since these may be cached and updated at each step in a time-series). Several bias correction techniques are available, e.g. [90, 91], though not yet implemented in JIDT.

2. Continuous-valued variables

For continuous variables X, Y, Z, one could simply discretise or bin the data and apply the discrete estimators above. This is a simple and fast approach (O(N)) as above, though it is likely to sacrifice accuracy. Alternatively, we can use an estimator that harnesses the continuous nature of the variables, dealing with the differential entropy and probability density functions. The latter is more complicated but yields a more accurate result. We discuss several such estimators in the following. Note that except where otherwise noted, JIDT implements the most efficient available algorithm for each estimator.

a. Gaussian-distribution model

The simplest estimator uses a multivariate Gaussian model for the relevant variables, assuming linear interactions between them. Under this model, for \mathbf{X} (of d dimensions) the entropy has the form [2]:

$$H(\mathbf{X}) = \frac{1}{2} \ln \left((2\pi e)^d \mid \Omega_{\mathbf{X}} \mid \right), \tag{B1}$$

²¹ This is the approach taken in JIDT.

(in nats) where $|\Omega_{\mathbf{X}}|$ is the determinant of the $d \times d$ covariance matrix $\Omega_{\mathbf{X}} = \overline{\mathbf{X}}\overline{\mathbf{X}}^T$, and the overbar "represents an average over the statistical ensemble" [138]. Any standard information-theoretic measure in Section A can then be obtained from sums and differences of these joint entropies. For example, Kaiser and Schreiber [92] demonstrated how to compute transfer entropy in this fashion. These estimators are fast $(O(Nd^2))$ and parameter-free, but subject to the linear-model assumption.

Since PDFs were effectively bypassed in Eq. (B1), the local entropies (and by sums and differences, other local measures) can be obtained by first reconstructing the probability of a given observation \mathbf{x} in a multivariate process with covariance matrix $\Omega_{\mathbf{X}}$:

$$p(\mathbf{x}) = \frac{1}{(\sqrt{2\pi})^d |\Omega_{\mathbf{X}}|^{1/2}} \exp\left(-\frac{1}{2}(\mathbf{x} - \mu)^T \Omega_{\mathbf{X}}^{-1}(\mathbf{x} - \mu)\right),\tag{B2}$$

(where μ is the vector of expectation values of \mathbf{x}), then using these values directly in the equation for the given local quantity as a plug-in estimate [73].²²

b. Kernel estimation

Using kernel-estimators (e.g. see Schreiber [22] and Kantz and Schreiber [93]), the relevant joint PDFs (e.g. $\hat{p}(x,y)$ and $\hat{p}(x)$ for MI) are estimated with a kernel function Θ , which measures "similarity" between pairs of samples $\{x_n, y_n\}$ and $\{x_{n'}, y_{n'}\}$ using a resolution or kernel width r. For example, we can estimate:

$$\hat{p}_r(x_n, y_n) = \frac{1}{N} \sum_{n'=1}^N \Theta\left(\left| \left(\frac{x_n - x_{n'}}{y_n - y_{n'}} \right) \right| - r \right). \tag{B3}$$

By default Θ is the step kernel $(\Theta(x > 0) = 0, \Theta(x \le 0) = 1)$, and the norm $|\cdot|$ is the maximum distance. This combination – a box kernel – is what is implemented in JIDT. It results in $\hat{p}_r(x_n, y_n)$ being the proportion of the N values which fall within r of $\{x_n, y_n\}$ in both dimensions X and Y. Different resolutions r may be used for the different variables, whilst if using the same r then prior normalisation of the variables is sensible. Other choices for the kernel Θ and the norm $|\cdot|$ are possible. Conditional probabilities may be defined in terms of their component joint probabilities. These plug-in estimates for the PDFs are then used directly in evaluating a local measure for each sample $n \in [1, N]$ and averaging these over all samples, i.e. via Eq. (A36) for H(X) rather than via Eq. (A1) (e.g. see Kaiser and Schreiber [92] for transfer entropy). Note that methods for bias-correction here are available for individual entropy estimates (e.g. as proposed by Grassberger [139] for the box kernel), but when combined for sums of entropies (as in MI, TE, etc.) Kaiser and Schreiber [92] state: "this approach is not viable . . . since the finite sample fluctuations . . . are not independent and we cannot correct their bias separately". Such issues are addressed by the Kraskov-Stögbauer-Grassberger estimator in the next section.

Kernel estimation can measure non-linear relationships and is model-free (unlike Gaussian estimators), though is sensitive to the parameter choice for resolution r [22, 92] (see below), is biased and is less time-efficient. Naive algorithms require $O(N^2)$ time, although efficient neighbour searching can reduce this to $O(N \log N)$ or via box-assisted methods to O(N) [93].²⁴ Box-assisted methods are used in JIDT for maximal efficiency.

Selecting a value for r can be difficult, with a too small value yielding undersampling effects (e.g. MI the values diverge [22]) whilst a too large value ignores subtleties in the data. One can heuristically determine a lower bound for r to avoid undersampling. Assuming all data are normalised (such that r then refers to a number of standard deviations) and spread somewhat evenly, the values for each variable roughly span 6 standard deviations and a given sample has $\sim N/(6/2r)$ coincident samples in any given dimension or $\sim N/(6/2r)^d$ in the full joint space of d dimensions. Requiring some number K of coincident samples on average within r (Lungarella et al. [140] suggest $K \geq 3$ though at least 10 is more common), we then solve for $K \leq N/(6/2r)^d$. Even within these extremes however, the choice of r can have a very large influence on the comparative results of the measure; see Schreiber [22] and Kaiser and Schreiber [92].

²² This method can produce a local or pointwise Granger causality, as a local transfer entropy using a Gaussian model estimator.

²³ As such, these are not implemented in JIDT, except for one method available for testing with the kernel estimator for TE.

 $^{^{24}}$ These quoted time complexities ignore the dependency on dimension d of the data, but will require a multiplier of at least d to determine norms, with larger multipliers perhaps required for more complicated box-assisted algorithms.

²⁵ More formally, one can consider the average number of coincidences for the *typical set*, see Cover and Thomas [2] and Marton and Shields [141].

Kraskov, Stögbauer, and Grassberger [94] (KSG) (see also Kraskov [142]) improved on (box) kernel estimation for MI by combining several specific enhancements designed to reduce errors when handling a small number of observations. These include: the use of Kozachenko-Leonenko estimators [95] of log-probabilities via nearest-neighbour counting; bias correction; and a fixed number K of nearest-neighbours in the full X-Y joint space. The latter effectively means using a dynamically altered kernel width r to adjust to the density of samples in the vicinity of any given observation, which smooths out errors in the PDF estimation. For each sample $\{x,y\}$, one finds the Kth nearest neighbour in the full $\{x,y\}$ space (using max norms to compare x and y distances), and sets kernel widths r_x and r_y from it. The authors then propose two different algorithms for determining r_x and r_y from the Kth nearest neighbour.

For the first KSG algorithm, r_x and r_y are set to the maximum of the x and y distances to the Kth nearest neighbour, and one then counts the number of neighbours n_x and n_y strictly within these widths in each marginal space. Then the averages of n_x and n_y over all samples are used to compute:

$$I^{(1)}(X;Y) = \psi(K) - \langle \psi(n_x + 1) + \psi(n_y + 1) \rangle + \psi(N), \tag{B4}$$

(in *nats*) where ψ denotes the digamma function.

For the second KSG algorithm, r_x and r_y are set separately to the x and y distances to the Kth nearest neighbour, and one then counts the number of neighbours n_x and n_y within and on these widths in each marginal space. Again one uses the averages of n_x and n_y over all samples to compute (in nats):

$$I^{(2)}(X;Y) = \psi(K) - \frac{1}{K} - \langle \psi(n_x) + \psi(n_y) \rangle + \psi(N).$$
 (B5)

Crucially, the estimator is bias corrected, and is demonstrated to be quite robust to variations in K (from K=4 upwards, as variance in the estimate decreases with K) [94]. Of the two algorithms: algorithm 1 (Eq. (B4)) is more accurate for smaller numbers of samples but is more biased, while algorithm 2 (Eq. (B5)) is more accurate for very large sample sizes.

The KSG estimator is directly extendible to multi-information also; see Kraskov [142].

Furthermore, Kraskov [142] originally proposed that TE could be computed as the difference between two MIs (with each estimated using the aforementioned technique). However, the KSG estimation technique has since been properly extended to conditional MI by Frenzel and Pompe [96] and transfer entropy (originally by Gomez-Herrero et al. [97] and later for algorithm 2 by Wibral et al. [29]) with single estimators. Here for $I(X;Y\mid Z)$, for each sample $\{x,y,z\}$, one finds the Kth nearest neighbour in the full $\{x,y,z\}$ space (using max norms to compare x,y and z distances), and sets kernel widths r_x , r_y and r_z from it. Following KSG algorithm 1, r_z and $\{r_{xz}, r_{yz}\}$ are set to the maximum of the marginal distances to the Kth nearest neighbour, and one then counts $\{n_z, n_{xz}, n_{yz}\}$ strictly within this width (where n_{xz} and n_{yz} refer to counts in the joint $\{x,z\}$ and $\{y,z\}$ joint spaces) to obtain [96, 97]:

$$I^{(1)}(X;Y \mid Z) = \psi(K) + \langle \psi(n_z + 1) - \psi(n_{xz} + 1) - \psi(n_{yz} + 1) \rangle.$$
 (B6)

While following KSG algorithm 2, $\{r_x, r_y, r_z\}$ are set separately to the marginal distances to the Kth nearest neighbour, and one then counts $\{n_z, n_{xz}, n_{yz}\}$ within or on these widths to obtain [29]:

$$I^{(2)}(X;Y\mid Z) = \psi(K) - \frac{2}{K} + \left\langle \psi(n_z) - \psi(n_{xz}) + \frac{1}{n_{xz}} - \psi(n_{yz}) + \frac{1}{n_{yz}} \right\rangle.$$
 (B7)

Local values for these estimators can be extracted by unrolling the expectation values and computing the nearest neighbour counts only at the given observation $\{x, y\}$, e.g. for KSG algorithm 1 [73]:

$$i^{(1)}(x;y) = \psi(K) - \psi(n_x + 1) - \psi(n_y + 1) + \psi(N), \tag{B8}$$

$$i^{(1)}(x;y \mid z) = \psi(K) + \psi(n_z + 1) - \psi(n_{xz} + 1) - \psi(n_{yz} + 1).$$
(B9)

This approach has been used to estimate local transfer entropy by Lizier et al. [143] and Steeg and Galstyan [53].

KSG estimation builds on the non-linear and model-free capabilities of kernel estimation to add bias correction, better data efficiency and accuracy, and being effectively parameter-free (being relatively stable to choice of K). As such, it is widely-used as best of breed solution for MI, conditional MI and TE for continuous data; see e.g. Wibral et al. [29] and Vicente and Wibral [89]. On the downside, it can be computationally expensive with naive algorithms requiring O (KN^2) time (again ignoring the dimensionality of the data) though fast nearest neighbour search techniques can reduce this to O $(KN \log N)$. For release v1.0 JIDT only implements a naive algorithm, though fast nearest neighbour search is implemented and available via the project SVN, and as such will be included in future releases.

d. Permutation entropy and symbolic TE

Permutation entropy approaches [98] estimate the relevant PDFs based on the relative ordinal structure of the joint vectors (this is not suitable for PDFs of single dimensional variables). That is, for a joint variable \mathbf{X} of d dimensions, a sample \mathbf{x} with components x_i ($i \in \{0...d-1\}$) is replaced by an ordinal vector \mathbf{o} with components $o_i \in \{0...d-1\}$, where the value of $o_i = r$ assigned for x_i being the r-th largest component in \mathbf{x} . The PDF $p(\mathbf{x})$ is replaced by computation of $\hat{p}(\mathbf{o})$ for the corresponding ordinal vector, and these are used as plug-in estimates for the relevant expected or local information-theoretic measure.

Permutation entropy has for example been adapted to estimate TE as the *symbolic transfer entropy* [99], with local symbolic transfer entropy also defined [58, 59].

Permutation approaches are computationally fast, since they effectively compute a discrete entropy after the ordinal symbolisation (O(N)). They are a model-based approach however, assuming that all relevant information is in the ordinal relationship between the variables. This is not necessarily the case, and can lead to misleading results, as demonstrated by Wibral *et al.* [86].